





COMPANY PRESENTATION

Virtual STAR Conference,

Fall edition 2021







DISCLAIMER

Certain statements in this slide show, including those addressing the Company's beliefs, plans, objectives, estimates or expectations of possible future results or events, are forward-looking statements. Forward-looking statements involve known or unknown risks, including general economic and business conditions, and conditions in the industry we operate and may be affected should our assumptions turn out to be inaccurate. Consequently, no forward-looking statement can be guaranteed and actual future results, performance, or achievements may vary materially from those expressed or implied by such forward-looking statements. The Company undertakes no obligation about the contents nor to update the forward-looking statements to reflect events or circumstances that may arise after the date hereof.





AGENDA

- 1. Overview
- 2. Markets and Growth drivers
- 3. Innovation: products & applications
- 4. Financial Highlights
- 5. Current Outlook
- 6. Multiples & Comparables







Overview



A primary player providing Medical, Industrial and Conservation Laser Solutions Worldwide



World Class Hi-Tech company

Hi-Tech industrial group providing laser solutions with proprietary technologies and know how developed over 40 years



Listed on Milan's Stock Exchange Star segment since year 2000



Within Worldwide leaders in its space

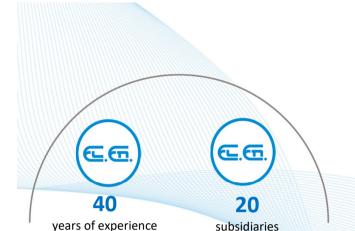


Active worldwide on several laser application segments and markets...



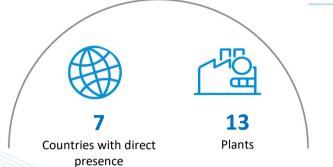
...progressively widening its worldwide presence achieving continuous growth over the years





Our businesses





WE CREATE LIGHT, ENERGY, WAVES

Medical

Our energy based systems improve people's well-being and life quality.

In the **surgical sector**, our minimally invasive technology systems minimize pain, side effects and risks of surgical procedures and hospitalization days.

In the **aesthetic sector**, our systems satisfy the growing desire of individuals to improve their appearance also reducing pathological or painful imperfections



Conservation

Our laser systems preserve artworks of the universal heritage of our communities.

Industrial

Our laser cutting and marking systems reduce the environmental impact of manufacturing processes minimizing waste, fumes generated by the process, use of chemical additives, also allowing to eliminate the need for inks, solvents or glues within the process.







Our approach





Create value over time and be ready to successfully meet the future challenges

R&D



8 R&D dept.



>16 mln yearly R&D investments



> 130 patents



> 150 R&D specialists

PRODUCTS



> 50.000

Laser sources produced



ISO 9001 e ISO 13485 Certifications



> 60

Quality specialists

PEOPLE

~25% under 30 years

₩ +10%

>1.600 employees



Welfare at the heart of business projects. Workspaces were renewed for several Group companies: employees well-being increase and improvement of plants' energy efficiency



>27,000 hours training

ENVIRONMENT



2020

headcount

Photovoltaic plants set up in 2020



+7%

Self-generated and consumed electrical supply



Our History

2004

Acquisition of

Quanta System





Production of CO₂ lasers for dermatology, surgery and therapy

1981

Incorporation of El.En. S.n.c

1990 - 1993

Incorporation of: Deka MELA S.r.I., Lasit S.r.I. Cutlite Penta S.r.I.



El.En. S.p.A. listed on the Italian stock market

2002

Acquisition of Cynosure Inc.

2003

Acquisition of Asclepion GmbH

2005

Acquisition of ASA S.r.l.

Cynosure Inc. listed on the Nasdaq

2007

Incorporation of chinese JV

Wuhan Penta Chutian Co. Ltd

Incorportation of Cutlite Do Brasil
Alta Tecnologia Ltda

Acquisition of With Us

2009

Incorporation of Esthelogue S.r.l.

2013

Incorporation of second chinese JV

Penta Laser Equipment (Wenzhou) Co. Ltd

2019

Incorporation of **Penta Laser Technology (Shangdong) Co. Ltd**

2021

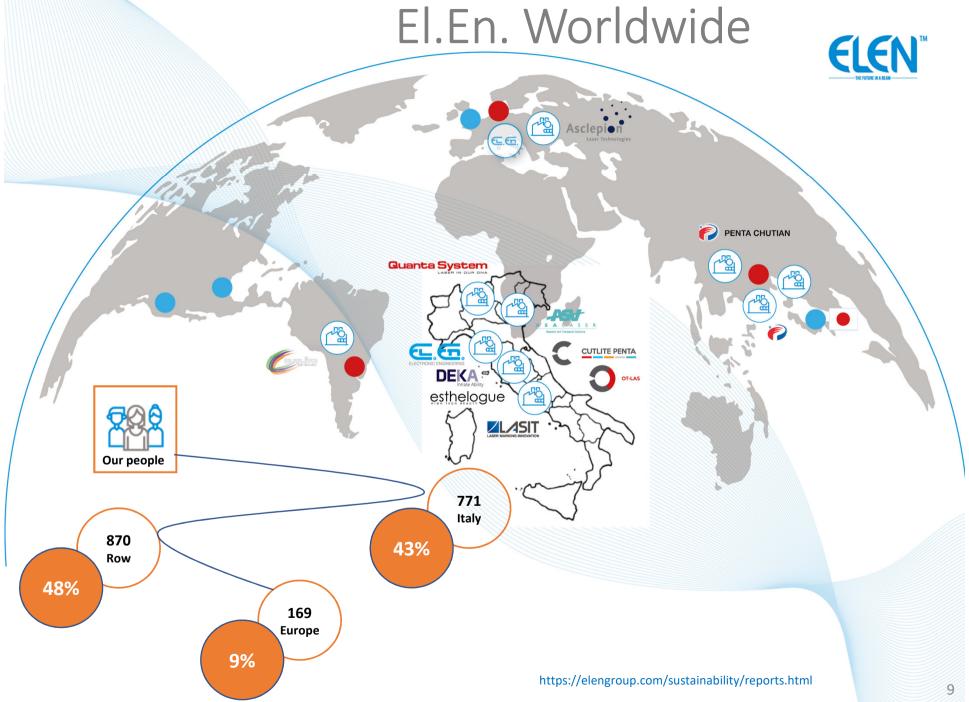
Incorporation of Lasit Laser Polska

2016

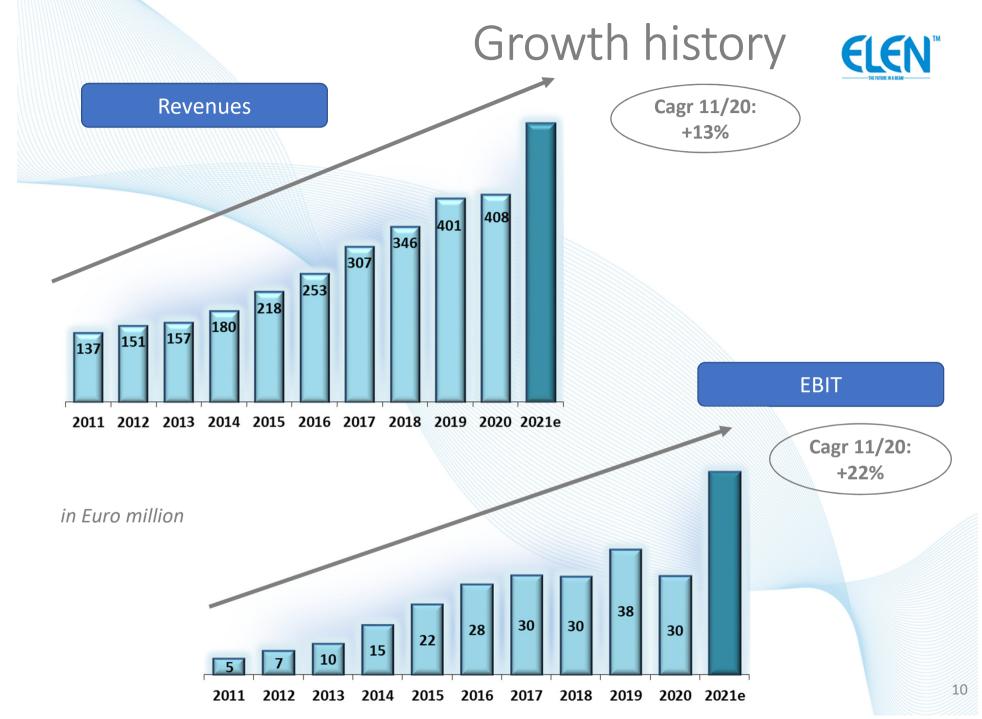
Deka M.E.L.A. and **Quanta System** merge their commercial brand names into **Renaissance**® for the Italian market


















Long term market trends **ELEN***

Aesthetics:

- Aging population
- Growing global obesity rate
- Increasing desire of individuals to improve their appearance
- Lower procedure cost, attracting a broader consumer base





Minimally invasive surgeries:

- Painless procedures
- Side effects and risks reduction
- Hospitalization days reduction
- Savings by Private & National Health Systems
- Attractive ROI for surgical services providers





Long term market trends



Laser cutting applications:

- Laser power increase + Cost reduction:
 Enhanced flexibility, productivity and quality standards in manufacturing processes
- New application verticals
- Building and construction





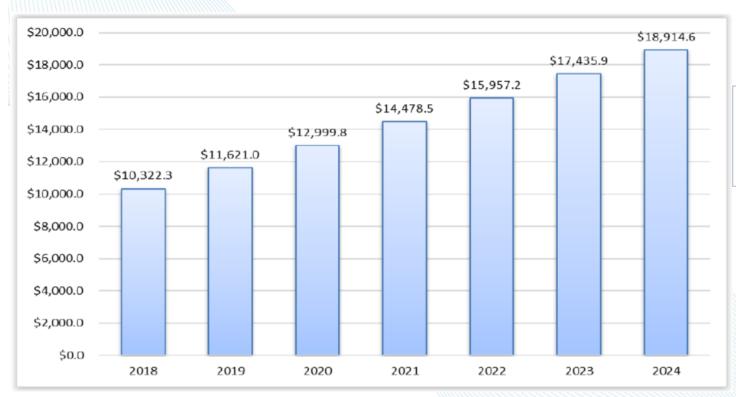
Laser marking:

- Products identification and traceability
- Minimal environmental impact



Medical Aesthetics: Market Overview (pre-Covid) **ELEN**





Daniel Associates:

Medical aesthetics market 2018 to 2023 **10.23%** CAGR

Source: Daniel Associates

Key growth drivers:

- Aging population
- Desire to achieve and maintain youthful appearance
- Increase in healthcare spending
- Requirements for fast and minimally invasive surgical procedures



Medical Aesthetics: Market Overview



	2018	2024	Cagr	
Facial Aesthetics Products	1.831	3.638	10,7%	
Body Contouring Devices	1.708	3.172	10,3%	
Cosmetic Implants	1.321	2.415	10,0%	
Phisician-dispenced cosmoceuticals				
and skin	1.104	1.903	10,2%	
Skin Aesthetic Devices	938	1.762	10,2%	
Phisician-dispenced eyelash				
products	910	1.551	10,0%	
Hair removal devices	783	1.432	10,0%	
Tattoo removal devices	87	153	9,9%	
Thread lift products	73	125	9,8%	
Nail treatment laser devices	61	110	9,5%	Source: Daniel Associates
	8.816	16.261		





	2018	2024	Cagr
North America	3.147	5.689	9,9%
Europe	1.958	3.480	9,4%
Asia Pacific	2.343	4.635	11,6%
Middle East&Africa	822	1.492	9,8%
Latin America	547	965	9,4%
	8.816	16.261	



Medical Laser Market







Source: Mordor Intelligence

Fortune Business Insights:

The global Medical Laser
Market size was valued @ USD
4,37 billion in 2019 and is
projected to reach USD 10,57
billion by 2027, exhibiting a
CAGR of 13,9% during the
forecast period

Market & Research:

The global energy based aesthetic devices market is estimated at \$ 4.0 B today and is projected to grow \$ 8.4B by 2021 with a **12%** CAGR





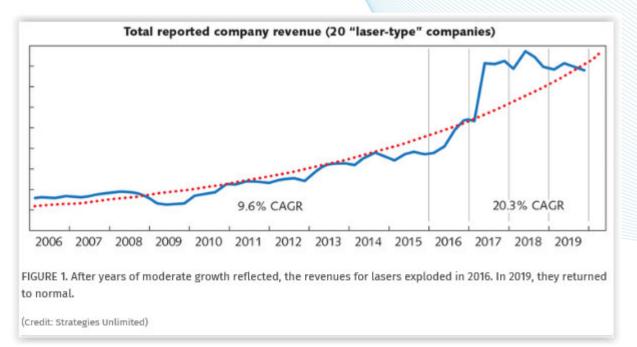
Industrial laser market



Laser systems increasingly adopted in high quality manufacturing for uniqueness, flexibility, environment friendliness, productivity

- Sheet metal cutting: technology breakthroughs leading to strong demand expansion
- Laser marking for identification: traceability as a quality standard

MARKET STUDIES:



ResearchAndMarkets's analysts forecast:

"The global industrial lasers systems market size was valued at \$20,120.2 million in 2018, and is projected to reach \$36,510.6 million by 2026, growing at a CAGR of 7.5% from 2019 to 2026"



Growth drivers **€LEN**™



New laser cutting applications allowed by increased laser power

Strong manufacturing infrastructure in China for China

Comprehensive offer presence in body contouring New manufacturing

applications for

CO2 laser

sources

Leading innovation in hair removal laser systems

Regulatory clearances worldwide

Consumables for urology applications

Novel

acne

treatment

device

Rich innovative products pipeline









<u>esthelogue</u>













Innovation: products & applications





Expanded product portfolio for body contouring, cellulite treatments



ONDA Plus (Coolwaves)

Improved capabilities of our body contouring flagship system

Physiq, Delinea, B-Star

An effective set of unique combinations of superluminescent led matrices with Tens and EMS

Schwarzy, B-Strong, Bodylab

High intensity magnetic fields for muscles stimulation

New Icoone Laser

Micro alveolar stimulation









Expanded product portfolio for epilation, skin firming



Again

Unique high end system for laser hair removal



Luxea

The ultimate multi application and multi technology platform



RED Touch

The system for neocollagenesis and tissue regeneration







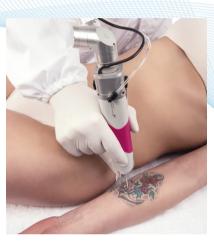




Tattoo and Toning **€LEN**™



Discovery Pico Derm Designed for Asian skins









Chrome Station Three wavelengths multi platform





Tattoo and Toning

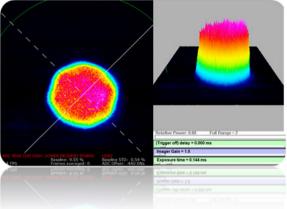







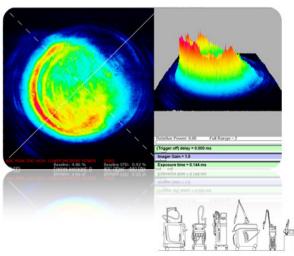






Competition











The Accure Advantage

A DURABLE SOLUTION FOR THE TREATMENT OF ACNE





June 29, 2019 January 14, 2020 Courtesy: Emil Tanghetti, MD

24



Urology **€LEN**™



A complete line of Holmium lasers from 25 W to 155 W

New FIBER DUST

One of two worldwide players in high power medical fiber lasers



New UHPTDL

Our novel disruptive technology for the most effective stones micro fragmentation



MonnaLisa Glide **ELEN**



Novel CO₂ device for dermatology and gynecology featuring an additional 1540nm laser source

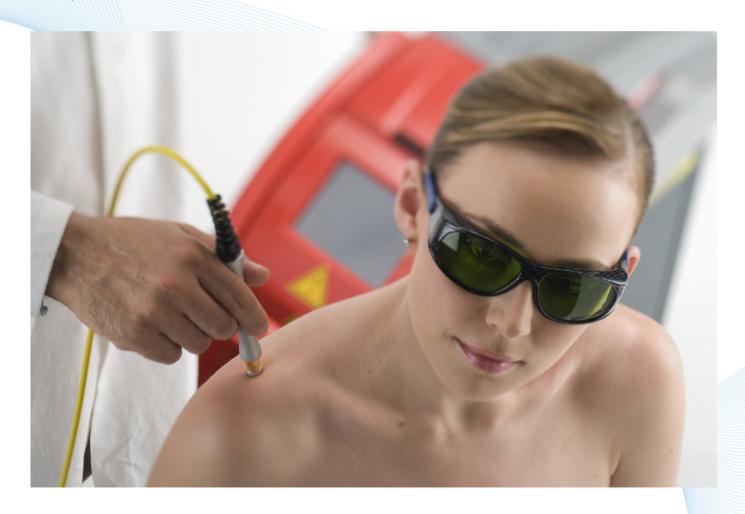




Physiotherapy **€LEN**™



MiS (MLS Family) For degenerative neuropathies





Industrial lasers systems



STEEL CUTTING

10 kW Average power in 2020 sales bookings

40 kW systems to come in 2021













Laser cutting systems offer in China



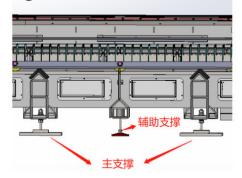
一、高功率激光切割机床的技术创新 Technical innovation of high power laser cutting machine tools



飞越6(SwingVI)的技术创新 Tech. innovation on Swing VI

设计定位Design orientation:

- 1. 最经济可靠的高功率激光机床;
- 1. The most economical and reliable high-power laser machine tools
- 2. 意大利CNC, 德国普雷切割头;
- 2. Italy CNC, Germany cutting head;
- 3. 独一无二的高功率切割工艺;
- 3. Unique high power cutting technology;
- 4. 大众定价: 130-320万元 (12-30kW)
- 4. Pricing: 1.3 million to 3.2 million yuan (12-30kW).

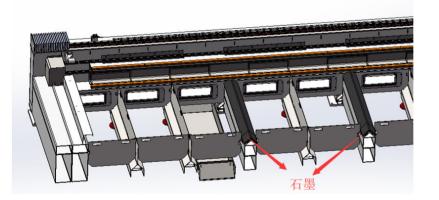


特点: feature

经济实用,

Economical and practical,

牛年热销! hot sale









Income Statement – H1 2021 **ELEN***



Euro '000	30/06/19	%	30/06/20	%	30/06/21	%	Cagr %
Medical	112.129	59,5%	100.309	61,7%	146.688	53,6%	14,4%
Industrial	76.321	40,5%	62.212	38,3%	127.223	46,4%	29,1%
Revenues	188.450	100,0%	162.521	100,0%	273.911	100,0%	20,6%
Gross margin	74.385	39,5%	59.877	36,8%	99.915	36,5%	15,9%
Operating Expenses	21.515	11,4%	16.058	9,9%	20.763	7,6%	-1,8%
Staff espenses	32.266	17,1%	29.334	18,0%	40.015	14,6%	11,4%
EBITDA	20.604	10,9%	14.485	8,9%	39.138	14,3%	37,8%
Depr., amort., accruals	3.891	2,1%	5.197	3,2%	8.280	3,0%	45,9%
EBIT	16.713	8,9%	9.288	5,7%	30.857	11,3%	35,9%
Net financ.income(charges)	267	0,1%	(219)	-0,1%	1.088	0,4%	101,9%
Other income (expense) net	(86)	0,0%	(126)	-0,1%	(111)	0,0%	13,8%
EBT	16.894	9,0%	8.943	5,5%	31.835	11,6%	37,3%
Income taxes	4.675	2,5%	2.139	1,3%	6.928	2,5%	21,7%
Minorities	1.996	1,1%	403	0,2%	2.457	0,9%	10,9%
NET INCOME	10.223	5,4%	6.401	3,9%	22.451	8,2%	48,2%
NET INCOME	10.223	5,4%	6.401	3,9%	22.451	8,2%	48,29



Balance Sheet – H1 2021

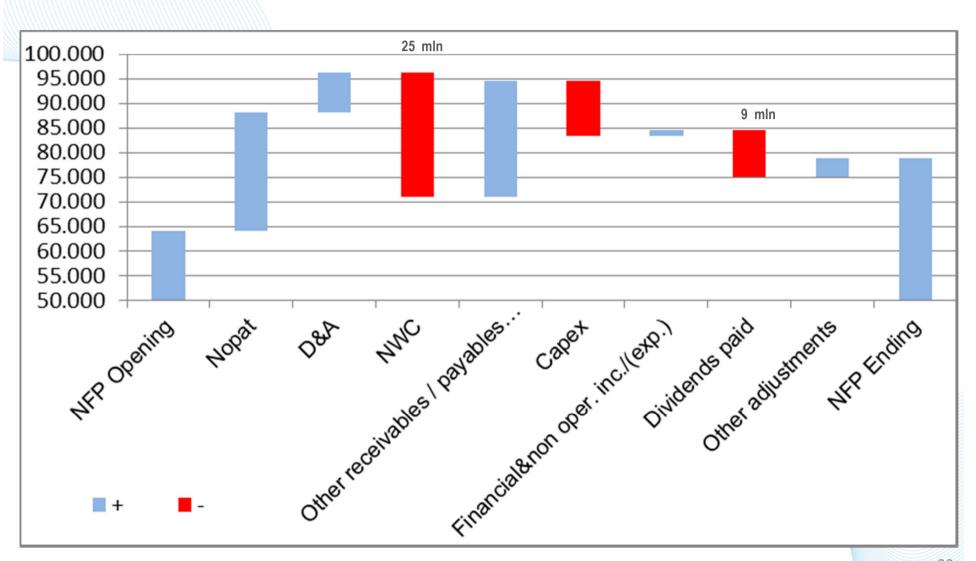
	A	TM
	NI	
	lV	
 E COMINE IN A REAM		

Euro '000	31/12/20	30/06/21	Var.%	
Total non current assets	116.838	125.659	7,5%	
Net Working Capital	110.679	135.099	22,1%	
Other receivables/payables ST	(37.946)	(63.409)	67,1%	
Net financial position	64.168	78.857	22,9%	
Long term liabilities	13.074	15.191	16,2%	
Net Equity	240.665	261.014	8,5%	
Net capital employed	176.497	182.157	3,2%	
Net Working Capital on sales	27,1%	24,7%		
ROCE	17,1%	33,9%		
(EBIT/Net capital employed)				
Capex	12.941 12 months	11.149 6 months		



Cash Flow

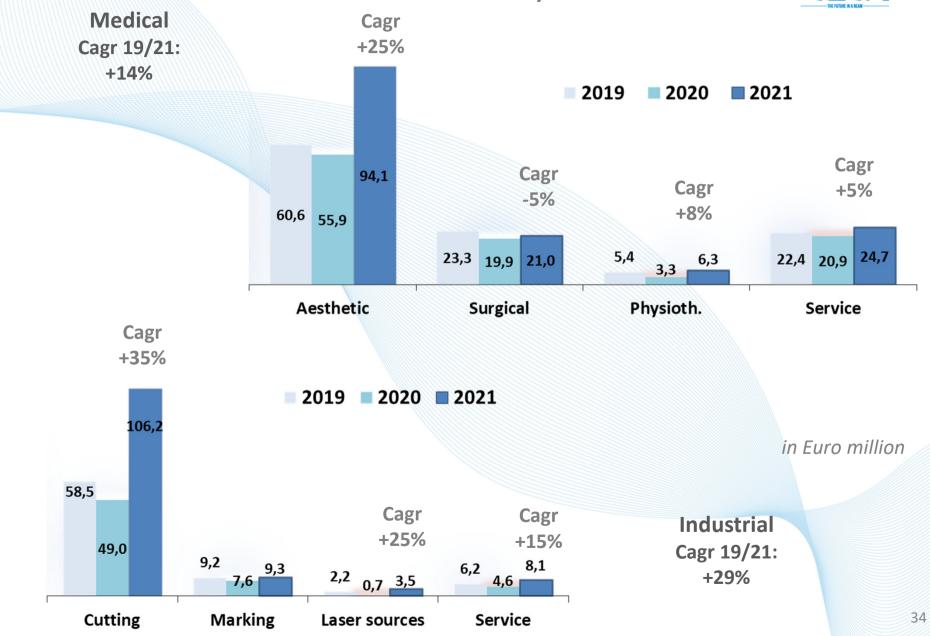






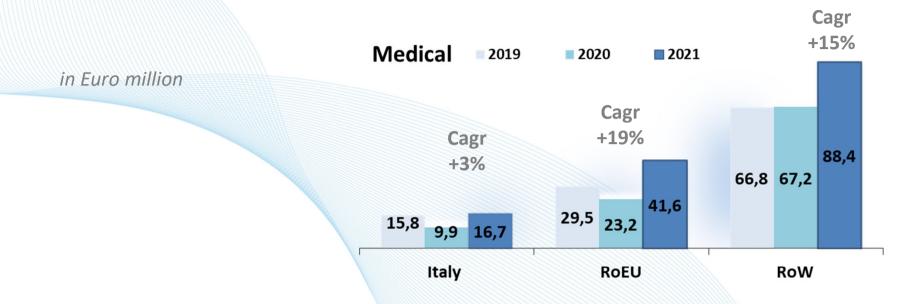
Revenue breakdown by business **ELEN**

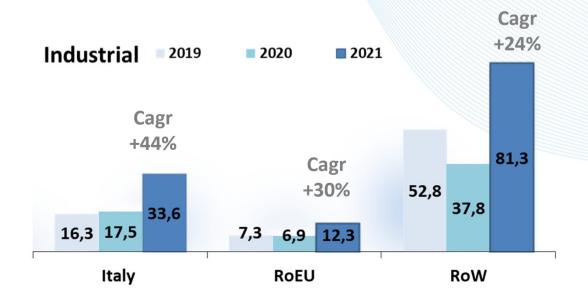






Revenue breakdown by area











2021 Guidance €L€N[™]











Multiples **ELEN**



Stockholder's Equity per share	3,3
Price / Book Value Adj.	4,4
EV /EBIT (90% EBIT)	19,1
EV / Sales (90% Sales)	2,2

El.En. Market Cap.	1.155,9	@ € 14,50
Net financial position	78,9	@ 30/06/21
Financial investments m/l term	15,3	@ 30/06/21
Enterprise Value	1.061,8	



Comparables **€LEN**™



Amounts in mln

Sept 30th , 2021										
	Price	Revenue	Var.%	EBIT	EBIT %	MK.Cap.	EV	EV/Sales	EV/EBIT	P/Book
Medical/Aesthetic			Rev.					(*)	(*)	Value
Cutera	\$51,12	\$108	85%	\$3	3%	\$917	\$765	3,5	118,3	17,2
InMode	\$133,78	\$153	115%	\$68	45%	\$5.110	\$4.781	15,6	35,0	15,4
Venus	\$2,35	\$48	54%	\$(5)	-11%	\$127	\$180	1,9	n.a.	3,4
Sisram Medical	\$1,90	\$125	75%	\$21	17%	\$884	\$789	3,1	18,5	2,6
Lutronic	€ 14,45	€ 58	73%	€ 11	20%	€ 365	€ 395	3,4	17,5	4,5
Industrial										
IPG Photonics Co.	\$174,22	\$717	31%	\$181	25%	\$9.320	\$7.859	5,5	21,7	3,4
Prima Industrie	€ 21,05	€ 184	17%	€ 2	1%	€ 219	€ 303	0,8	71,4	1,3
Han's Laser	¥43,46	¥7.445	45%	¥878	12%	¥46.410	¥48.282	3,2	27,5	4,4
Bystronic	CHF 1.344	CHF 441	18%	CHF 30	7%	CHF 2.460	CHF 1.986	2,3	32,8	3,1
El.En. (1)	€ 14,50	€ 274	69%	€ 31	11%	€ 1.156	€ 1.062	2,2	19,1	4,4

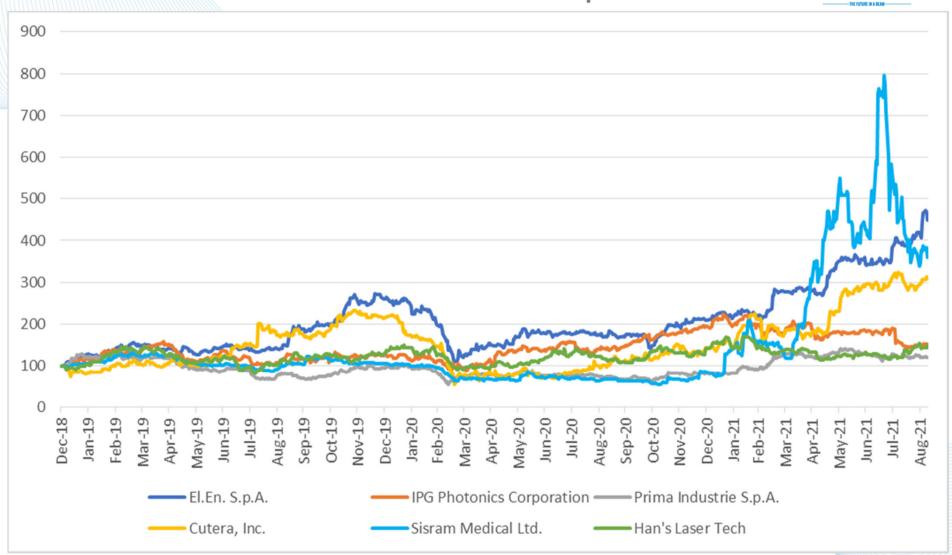
⁽¹⁾ EV and multiplies as for previous slide

^(*) Revenue, Ebit and earnings annualized



Comparables







Contacts

El.En. S.P.A.

Enrico ROMAGNOLI

Investor Relations Manager
tel. +39 055-8826807
E-mail: finance@elen.it

POLYTEMS HIR

Financial Communication, IR and Press Office
Bianca FERSINI MASTELLONI - b.fersini@polytemshir.it
Silvia MARONGIU - s.marongiu@polytemshir.it
Tel. +39 06-69923324























Industrial and Medical Laser Solutions

















