











## **CONFERENCE CALL**

Q1 2022 Financial results

May 16<sup>th</sup> , 2022





















#### **DISCLAIMER**

Certain statements in this slide show, including those addressing the Company's beliefs, plans, objectives, estimates or expectations of possible future results or events, are forward-looking statements. Forward-looking statements involve known or unknown risks, including general economic and business conditions, and conditions in the industry we operate and may be affected should our assumptions turn out to be inaccurate. Consequently, no forward-looking statement can be guaranteed and actual future results, performance, or achievements may vary materially from those expressed or implied by such forward-looking statements. The Company undertakes no obligation about the contents nor to update the forward-looking statements to reflect events or circumstances that may arise after the date hereof.



# 2022 HIGHLIGHTS **€LEN**™



Euro '000					
P&L	31/03/21	% 31/03/22		%	Var.%
	unaudited		unaudited		
Revenues	116.367		144.384		24,1%
EBIT	12.935	11,1%	17.079	11,8%	32,0%
Revenues	31/03/21	%	31/03/22	%	Var.%
Medical	67.234	57,8%	87.179	60,4%	29,7%
Industrial	49.133	42,2%	57.205	39,6%	16,4%







## Income Statement – Q1 2022 **€LEN**®

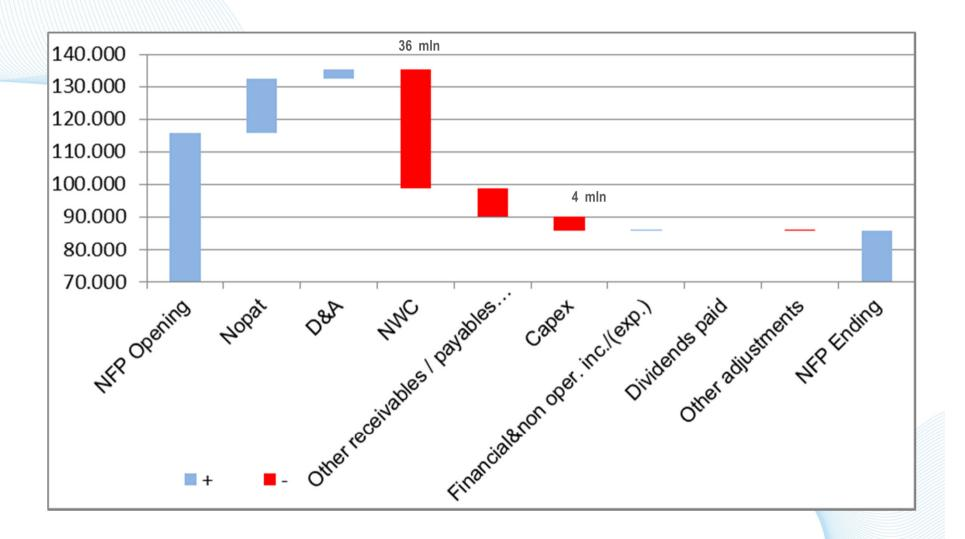


Euro '000	31/03/21	%	31/03/22	%
	unaudited		unaudited	
Medical	67.234	57,8%	87.179	60,4%
Industrial	49.133	42,2%	57.205	39,6%
Revenues	116.367	100,0%	144.384	100,0%
Gross margin	43.642	37,5%	55.013	38,1%
Operating Expenses	8.818	7,6%	11.841	8,2%
Staff espenses	19.263	16,6%	23.097	16,0%
EBITDA	15.561	13,4%	20.075	13,9%
Depr., amort., accruals	2.627	2,3%	2.996	2,1%
EBIT	12.935	11,1%	17.079	11,8%
Net financ.income(charges)	1.228	1,1%	473	0,3%
Other income (expense) net	(64)	-0,1%	(7)	0,0%
EBT	14.099	12,1%	17.545	12,2%
	31/12/21		31/03/22	
			unaudited	
Net financial position	115.766		85.800	



#### Cash Flow

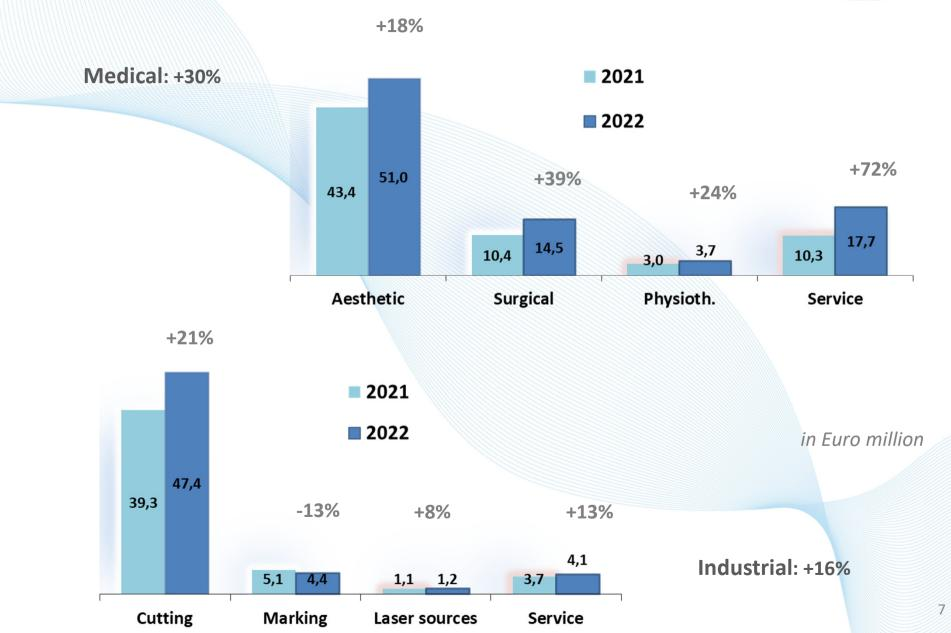






## Revenue breakdown by business

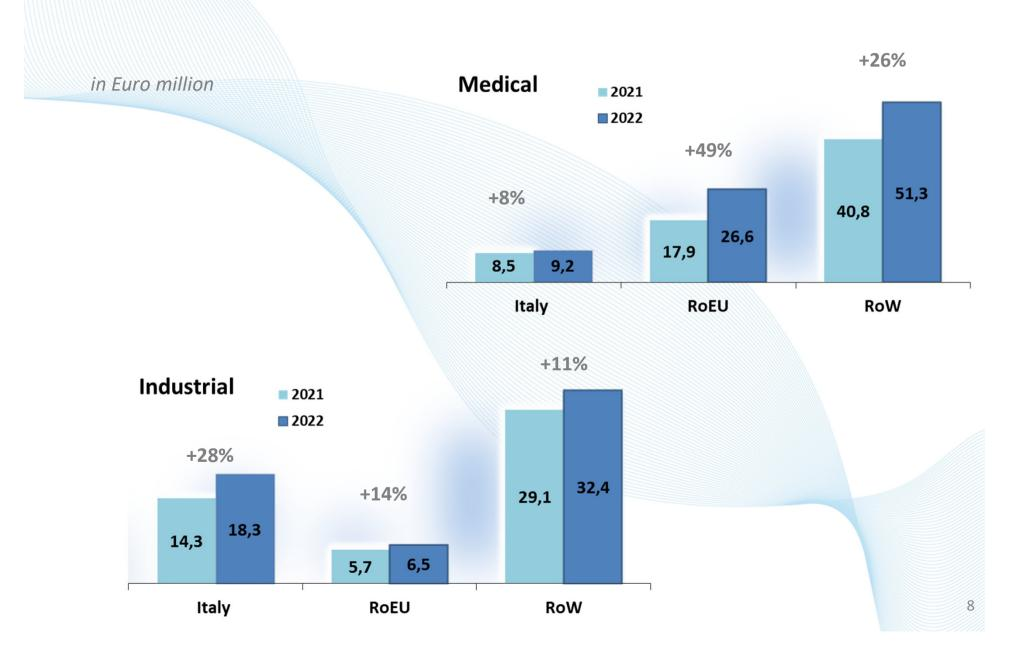






## Revenue breakdown by area (LEN)







# 2022 Guidance €L€N<sup>™</sup>







### **Contacts**

#### El.En. S.P.A.

Enrico ROMAGNOLI

Investor Relations Manager
tel. +39 055-8826807
E-mail: finance@elen.it

#### **POLYTEMS HIR**

Financial Communication, IR and Press Office
Bianca FERSINI MASTELLONI - b.fersini@polytemshir.it
Silvia MARONGIU - s.marongiu@polytemshir.it
Tel. +39 06-69923324























Industrial and Medical Laser Solutions

















