teleborsa //

Informazione Regolamentata n. 20176-76-2023		Data/Ora Inizio Diffusione 24 Luglio 2023 16:58:09	Euronext Star Milan	
Societa'	:	SALCEF GROUP		
Identificativo Informazione Regolamentata	:	179512		
Nome utilizzatore	:	SALCEFGROUPN02 - Salciccia		
Tipologia	:	2.4		
Data/Ora Ricezione	:	24 Luglio 2023 16:58:08		
Data/Ora Inizio Diffusione	:	24 Luglio 2023 16:58:09		
Oggetto	:	Information on treas transactions	sury share purchase	
Testo del comunicato				

Vedi allegato.



Investor Relations & Sustainability - Alessio Crosa

Email: investor.relations@salcefgroup.com - Ph: +39 06 416281

Press Release

Information on treasury share purchase transactions

Rome, 24 July 2023 - With reference to the share buyback programme approved by the Shareholders' Meeting on 27 April 2023 and then approved by the Board of Directors on 15 May 2023 ("**Buyback**"), as communicated to the market on the same date, Salcef Group S.p.A. (the "**Company**") announces that it has purchased on Mercato Telematico Azionario di Borsa Italiana (MTA) in the period between 17 July 2023 and 21 July 2023 inclusive, no. 23,603 ordinary treasury shares (ISIN: IT0005388266) for a total amount of Euro 539,257.90.

The purchases were made under the coordination of Banca Akros, the intermediary appointed in full independence and autonomy to implement the ordinary shares buy-back programme.

As already communicated to the market, the purpose of the purchases, for a maximum amount of 300,000 shares, is to: (i) have treasury shares to be devoted to the "2021-2024 Stock Grant Plan", to the "2022-2025 Stock Grant Plan", to the "2023-2026 Stock Grant Plan", to the "2022-2023 Performance Shares Plan", to the "2023-2024 Performance Shares Plan", as well as to potential future incentives plans aimed; (ii) execute transactions such as the sale and/or exchange of treasury shares to acquire direct or indirect participations, and/or real estate, and/or to conclude agreements with strategic partners, and/or to implement industrial projects or extraordinary financial transactions, which fall within the expansion objectives of the Company and the Group; (iii) make subsequent purchase or disposal of shares, within the limits set by the accepted market practice; (iv) execute, directly or through intermediaries, any transactions aimed at stabilizing and/or supporting the liquidity of the Company's stock in compliance with allowed market practices; (v) create a so-called "securities warehouse", useful for any future extraordinary financial transaction of the risk and expected return of alternative investments and also through the purchase and resale of shares whenever appropriate; (vii) use excess cash.

According to the information provided by the above appointed intermediary, the following is a summary of the purchase transactions carried out on Mercato Telematico Azionario di Borsa Italiana (MTA) on a daily basis here reported in aggregate and detailed in the annex:

Date	Number of Ordinary Shares Purchased	Avrg price (Euro)	Total value (Euro)
17/07/2023	2,808	22.8701	64,219.24
18/07/2023	4,748	22.7025	107,791.47
19/07/2023	8,841	23.0160	203,484.46
20/07/2023	3,785	22.6664	85,792.32
21/07/2023	3,421	22.7917	77,970.41

The Salcef Group has been operating for over 70 years in the development and innovation of sustainable mobility infrastructures. It is a global player in the maintenance, renewal, construction and electrification of railway and urban transport infrastructure, as well as in the construction and sale of railway machines and the production of reinforced concrete structures. Maintenance and renewal of railway and urban infrastructure form the core business and account for 71% of volumes. Established in 1949, Salcef has been controlled by the Salciccia family since 1975 and it is currently led by brothers Gilberto and Valeriano Salciccia, in the roles of Chairman and Chief Executive Officer respectively. The Group has 7 Operative Business Units and is present on 4 continents. It employs more than 1,900 highly specialized resources and in 2022 recorded revenues for 565 million euro. The Salcef Group is based in Italy and since October 2021 is listed on the STAR segment of the Euronext Milan market of the Italian Stock Exchange (Borsa Italiana: SCF; Reuters: SCFG.MI; Bloomberg: SCF:IM).





Following the purchases indicated in this press release, on 21 July 2023 the Company held 1,055,425 treasury shares, equal to 1.691% of the Share Capital.

This press release is available on the Salcef Group website <u>https://www.salcef.com</u>, in the *Investor Relations/Price Sensitive Press Releases* section.



ANNEX

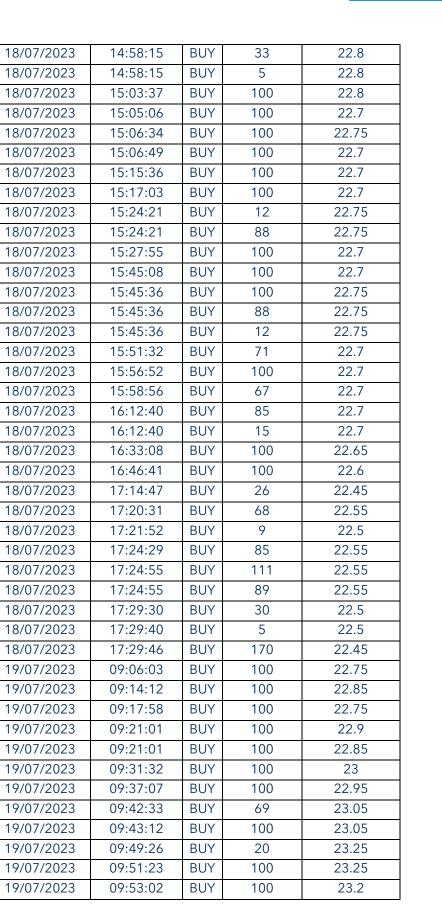
TRADE DATE	TRADE TIME	SIDE	QUANTITY	GROSS PRICE
17/07/2023	09:28:50	BUY	22	23
17/07/2023	09:28:51	BUY	54	23
17/07/2023	09:28:51	BUY	54	23
17/07/2023	09:29:07	BUY	83	23.1
17/07/2023	09:29:16	BUY	120	23
17/07/2023	09:31:07	BUY	120	22.95
17/07/2023	09:31:07	BUY	120	22.9
17/07/2023	09:31:10	BUY	120	22.9
17/07/2023	10:17:09	BUY	21	22.85
17/07/2023	10:17:09	BUY	39	22.85
17/07/2023	10:24:04	BUY	105	22.85
17/07/2023	10:24:04	BUY	15	22.85
17/07/2023	10:24:04	BUY	100	22.85
17/07/2023	10:55:43	BUY	55	22.8
17/07/2023	10:55:43	BUY	65	22.8
17/07/2023	11:30:32	BUY	120	22.8
17/07/2023	11:43:28	BUY	120	22.75
17/07/2023	13:05:42	BUY	11	22.7
17/07/2023	13:05:42	BUY	19	22.75
17/07/2023	13:05:42	BUY	100	22.75
17/07/2023	13:13:55	BUY	99	22.8
17/07/2023	13:13:55	BUY	20	22.8
17/07/2023	13:13:55	BUY	20	22.85
17/07/2023	13:16:18	BUY	76	22.9
17/07/2023	13:16:18	BUY	40	22.9
17/07/2023	13:16:18	BUY	4	22.9
17/07/2023	14:18:39	BUY	120	22.9
17/07/2023	14:22:43	BUY	58	22.85
17/07/2023	14:22:43	BUY	62	22.85
17/07/2023	14:29:38	BUY	43	22.85
17/07/2023	14:29:38	BUY	77	22.85
17/07/2023	15:38:27	BUY	89	22.9
17/07/2023	15:38:27	BUY	18	22.9
17/07/2023	15:38:27	BUY	13	22.9
17/07/2023	15:38:27	BUY	120	22.9
17/07/2023	15:48:29	BUY	6	22.8
17/07/2023	16:41:36	BUY	120	22.9
17/07/2023	16:47:06	BUY	28	22.9
17/07/2023	16:47:06	BUY	77	22.9





17/07/2023	16:47:06	BUY	15	22.9
17/07/2023	16:51:45	BUY	45	22.8
17/07/2023	16:51:45	BUY	75	22.8
17/07/2023	17:27:02	BUY	31	22.75
17/07/2023	17:27:02	BUY	89	22.75
18/07/2023	09:00:17	BUY	100	22.6
18/07/2023	09:28:24	BUY	40	22.6
18/07/2023	09:45:28	BUY	46	22.65
18/07/2023	09:45:28	BUY	54	22.65
18/07/2023	10:01:23	BUY	43	22.8
18/07/2023	10:01:23	BUY	55	22.85
18/07/2023	10:01:23	BUY	45	22.85
18/07/2023	10:01:23	BUY	74	22.85
18/07/2023	10:01:23	BUY	26	22.85
18/07/2023	10:01:23	BUY	25	22.85
18/07/2023	10:01:24	BUY	10	22.9
18/07/2023	10:01:24	BUY	90	22.9
18/07/2023	10:33:30	BUY	100	22.8
18/07/2023	10:35:36	BUY	85	22.8
18/07/2023	10:50:58	BUY	25	22.8
18/07/2023	10:50:58	BUY	43	22.8
18/07/2023	10:50:58	BUY	32	22.8
18/07/2023	10:57:47	BUY	100	22.8
18/07/2023	10:58:29	BUY	96	22.75
18/07/2023	11:01:02	BUY	100	22.75
18/07/2023	11:04:34	BUY	100	22.75
18/07/2023	11:27:39	BUY	76	22.75
18/07/2023	12:24:49	BUY	30	22.7
18/07/2023	13:00:47	BUY	100	22.65
18/07/2023	13:45:02	BUY	100	22.65
18/07/2023	14:31:40	BUY	100	22.55
18/07/2023	14:36:23	BUY	22	22.55
18/07/2023	14:38:33	BUY	100	22.7
18/07/2023	14:38:33	BUY	85	22.7
18/07/2023	14:38:33	BUY	15	22.7
18/07/2023	14:38:35	BUY	100	22.75
18/07/2023	14:38:39	BUY	100	22.75
18/07/2023	14:39:11	BUY	100	22.75
18/07/2023	14:57:52	BUY	40	22.75
18/07/2023	14:57:52	BUY	60	22.75
18/07/2023	14:57:52	BUY	62	22.8
18/07/2023	14:57:52	BUY	38	22.8
18/07/2023	14:58:15	BUY	62	22.8











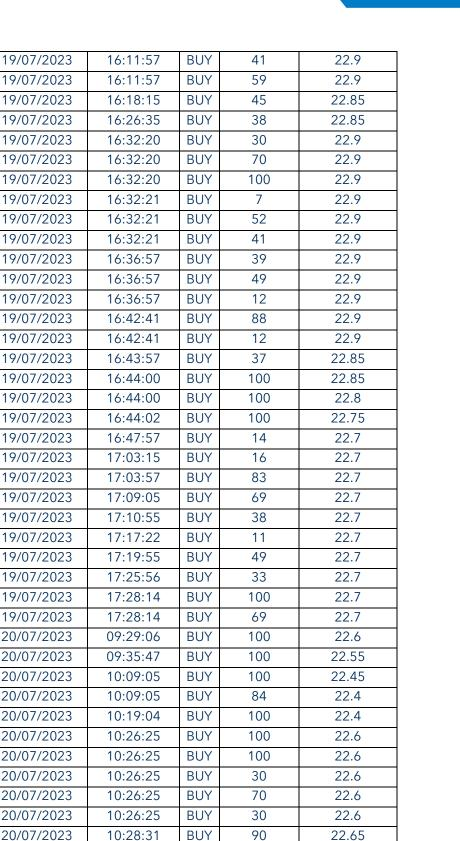
19/07/2023	09:53:02	BUY	100	23.25
19/07/2023	09:53:17	BUY	100	23.3
19/07/2023	09:55:55	BUY	100	23.2
19/07/2023	09:56:00	BUY	100	23.2
19/07/2023	09:59:43	BUY	70	23.2
19/07/2023	10:01:03	BUY	100	23.2
19/07/2023	10:02:08	BUY	100	23.2
19/07/2023	10:02:46	BUY	100	23.2
19/07/2023	10:05:03	BUY	36	23.2
19/07/2023	10:09:11	BUY	100	23.2
19/07/2023	10:09:55	BUY	13	23.2
19/07/2023	10:10:03	BUY	87	23.2
19/07/2023	10:10:03	BUY	13	23.2
19/07/2023	10:12:49	BUY	100	23.25
19/07/2023	10:22:33	BUY	56	23.2
19/07/2023	10:49:34	BUY	4	23.2
19/07/2023	11:10:18	BUY	100	23.2
19/07/2023	11:10:18	BUY	100	23.15
19/07/2023	11:13:11	BUY	24	23.2
19/07/2023	11:13:28	BUY	100	23.2
19/07/2023	11:26:27	BUY	100	23.2
19/07/2023	11:37:54	BUY	30	23.3
19/07/2023	11:37:54	BUY	70	23.3
19/07/2023	11:48:51	BUY	100	23.25
19/07/2023	11:48:51	BUY	100	23.2
19/07/2023	12:31:11	BUY	100	23.2
19/07/2023	12:42:20	BUY	66	23.2
19/07/2023	12:57:06	BUY	100	23.2
19/07/2023	12:57:07	BUY	100	23.2
19/07/2023	12:57:07	BUY	100	23.2
19/07/2023	13:20:49	BUY	100	23.15
19/07/2023	13:20:49	BUY	100	23.15
19/07/2023	13:27:33	BUY	100	23.15
19/07/2023	13:50:34	BUY	100	23.15
19/07/2023	13:50:37	BUY	100	23.1
19/07/2023	13:50:37	BUY	100	23.1
19/07/2023	13:50:37	BUY	100	23.1
19/07/2023	13:50:40	BUY	100	23.05
19/07/2023	13:58:51	BUY	100	23
19/07/2023	13:58:51	BUY	100	22.95
19/07/2023	13:58:52	BUY	100	23
19/07/2023	13:58:52	BUY	89	23
19/07/2023	13:58:52	BUY	11	23





19/07/2023	13:58:52	BUY	100	23
19/07/2023	13:58:52	BUY	100	23
19/07/2023	13:58:52	BUY	100	23
19/07/2023	13:58:52	BUY	100	23
19/07/2023	13:58:52	BUY	100	23
19/07/2023	14:00:46	BUY	2	22.9
19/07/2023	14:32:28	BUY	100	22.95
19/07/2023	14:32:28	BUY	88	22.95
19/07/2023	14:32:28	BUY	12	22.95
19/07/2023	14:32:28	BUY	100	22.95
19/07/2023	14:32:28	BUY	37	22.95
19/07/2023	14:32:28	BUY	63	22.95
19/07/2023	14:32:28	BUY	37	22.95
19/07/2023	14:32:28	BUY	63	22.95
19/07/2023	14:33:07	BUY	22	22.95
19/07/2023	14:33:07	BUY	49	22.95
19/07/2023	14:33:07	BUY	29	22.95
19/07/2023	14:33:35	BUY	100	22.95
19/07/2023	15:08:15	BUY	100	22.9
19/07/2023	15:08:15	BUY	56	22.9
19/07/2023	15:10:31	BUY	74	22.95
19/07/2023	15:10:31	BUY	26	22.95
19/07/2023	15:10:31	BUY	34	22.95
19/07/2023	15:10:31	BUY	66	22.95
19/07/2023	15:10:31	BUY	39	22.95
19/07/2023	15:10:31	BUY	46	22.95
19/07/2023	15:10:31	BUY	15	22.95
19/07/2023	15:10:42	BUY	100	22.95
19/07/2023	15:16:25	BUY	15	22.95
19/07/2023	15:16:25	BUY	85	22.95
19/07/2023	15:22:09	BUY	100	22.95
19/07/2023	15:27:54	BUY	100	22.95
19/07/2023	15:33:36	BUY	83	22.95
19/07/2023	15:33:36	BUY	17	22.95
19/07/2023	15:39:20	BUY	49	22.95
19/07/2023	15:39:20	BUY	51	22.95
19/07/2023	15:45:04	BUY	55	22.95
19/07/2023	15:45:04	BUY	45	22.95
19/07/2023	15:49:00	BUY	100	22.9
19/07/2023	16:03:15	BUY	7	22.9
19/07/2023	16:06:42	BUY	16	22.9
19/07/2023	16:06:43	BUY	100	22.9
19/07/2023	16:11:57	BUY	100	22.9





10:28:31

11:22:06

11:22:10

11:38:55

20/07/2023

20/07/2023

20/07/2023

BUY

BUY

BUY

BUY

100

100

4

22.65

22.75

22.8

22.75







20/07/2023		BUY	70	22.75
20/07/2023	11:38:55	BUY	96 100	22.8
20/07/2023	11:43:29	BUY	44	22.85
20/07/2023	12:36:45	BUY	100	22.85
20/07/2023	12:36:45	BUY	54	22.03
20/07/2023	12:36:45	BUY	46	22.7
20/07/2023	13:06:05	BUY	98	22.7
20/07/2023	13:06:05	BUY	2	22.8
20/07/2023	13:11:51	BUY	1	22.8
20/07/2023	15:55:12	BUY	100	22.75
20/07/2023	15:55:12	BUY	100	22.65
20/07/2023	15:55:12	BUY	100	22.7
20/07/2023	15:55:12	BUY	100	22.7
20/07/2023	15:55:12	BUY	56	22.75
20/07/2023	15:55:12	BUY	44	22.75
20/07/2023	15:55:12	BUY	96	22.7
20/07/2023	15:55:13	BUY	86	22.75
20/07/2023	15:55:13	BUY	14	22.75
20/07/2023	15:55:13	BUY	100	22.75
20/07/2023	15:55:13	BUY	100	22.8
20/07/2023	16:03:27	BUY	100	22.8
20/07/2023	16:30:04	BUY	100	22.65
20/07/2023	16:30:04	BUY	77	22.65
20/07/2023	16:30:04	BUY	14	22.65
20/07/2023	16:30:14	BUY	10	22.6
20/07/2023	16:30:34	BUY	38	22.6
20/07/2023	16:30:34	BUY	14	22.6
20/07/2023	16:30:34	BUY	338	22.6
20/07/2023	16:50:51	BUY	100	22.65
20/07/2023	17:12:51	BUY	14	22.65
20/07/2023	17:13:15	BUY	57	22.65
20/07/2023	17:25:03	BUY	75	22.6
20/07/2023	17:27:13	BUY	11	22.6
20/07/2023	17:27:24	BUY	41	22.6
20/07/2023	17:27:24	BUY	31	22.6
20/07/2023	17:27:24	BUY	28	22.6
20/07/2023	17:28:36	BUY	18	22.65
20/07/2023	17:28:36	BUY	74	22.65
20/07/2023	17:29:45	BUY	100	22.6
21/07/2023	09:12:04	BUY	76	22.75
21/07/2023	09:20:33	BUY	100	22.8
21/07/2023	09:22:18	BUY	100	22.7
21/07/2023	09:57:49	BUY	60	22.8



21/07/2023

21/07/2023

21/07/2023

21/07/2023

21/07/2023

21/07/2023

21/07/2023

21/07/2023

21/07/2023

21/07/2023

21/07/2023

21/07/2023

21/07/2023

21/07/2023

21/07/2023

21/07/2023

21/07/2023

21/07/2023

21/07/2023

21/07/2023

21/07/2023

21/07/2023

21/07/2023

21/07/2023

21/07/2023

21/07/2023

21/07/2023

21/07/2023

21/07/2023

21/07/2023

21/07/2023

21/07/2023

21/07/2023

21/07/2023

21/07/2023

21/07/2023

21/07/2023

21/07/2023

21/07/2023

21/07/2023

21/07/2023

21/07/2023

21/07/2023

16:54:17

16:54:17

16:54:17

16:54:21

BUY

BUY

BUY

BUY

11

15

74

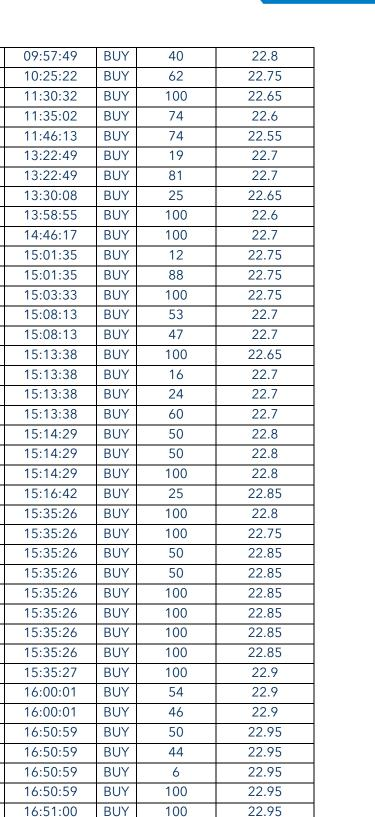
6

22.9

22.9

22.9

22.9







21/07/2023	16:54:21	BUY	94	22.9
21/07/2023	17:13:03	BUY	41	22.85
21/07/2023	17:16:38	BUY	25	22.85
21/07/2023	17:23:02	BUY	19	22.85
21/07/2023	17:25:05	BUY	99	22.9
21/07/2023	17:25:05	BUY	1	22.9
21/07/2023	17:28:02	BUY	100	22.85