

DISCLAIMER

This document has been prepared by Pharmanutra S.p.A. (the "Company") for use during meetings with investors and financial analyst and is solely for information purposes. It contains solely data and information provided by the Company or already in the public domain. This Document may not be reproduced or distributed, in whole or in part, by any person other than the Company.

This document may contain forward-looking statements about the Company based on current expectations and opinions developed by the Company, as well as based on current plans, estimates, projections and projects of the Company. These forward-looking statements are subject to significant risks and uncertainties (many of which are outside the control of Pharmanutra) which could cause a material difference between forward-looking information and actual future results. The Company does not make any guarantee that subsequent to the date of the document, there will not be any changes to the activities and/or earnings situation of the Company.

Any reference to past performance or trends or activities of the Company shall not be taken as a representation or indication that such performance, trends or activities will continue in the future.

This document does not constitute a proposal to execute a contract, an offer or invitation to purchase, subscribe or sell for any financial instrument and neither it or any part of it shall form the basis of or be relied upon in connection with any contract or commitment or investments decision whatsoever. Any decision to purchase, subscribe or sell for securities will have to be made independently of this presentation. Therefore, nothing in this presentation shall create any binding obligation or liability on the Company and its affiliates and any of their advisors or representatives.

Neither this presentation nor anything in it shall form the basis of any contract or commitment. This presentation is not intended to be relied upon as advice to investors or potential investors and does not take into account the investment objectives, financial situation or needs of any investor.

All investors should consider such factors in consultation with a professional advisor of their choosing when deciding if an investment is appropriate. The Company has prepared this presentation based on information available to it, including information derived from public sources that have not been independently verified. No representation or warranty, express or implied, is provided in relation to the fairness, accuracy, correctness, completeness or reliability of the information, opinions or conclusions expressed herein. These projections should not be considered a comprehensive representation of the Company's cash generation performance.

All forward—looking statements attributable to the Company or persons acting on its behalf apply only as of the date of this document and are expressly qualified in their entirety by the cautionary statements included elsewhere in this document. The financial projections are preliminary and subject to change; the Company undertakes no obligation to update or revise these forward—looking statements to reflect events or circumstances that arise after the date made or to reflect the occurrence of unanticipated events. Inevitably, some assumptions will not materialize, and unanticipated events and circumstances may affect the ultimate financial results. Projections are inherently subject to substantial and numerous uncertainties and to a wide variety of significant business, economic and competitive risks, and the assumptions underlying the projections may be inaccurate in any material respect. Therefore, the actual results achieved may vary significantly from the forecasts, and the variations may be material.

By receiving this Presentation, you acknowledge and agree to be bound by the foregoing terms, conditions, limitations and restrictions.





GROUP PRESENTATION

OPHARMANUTRA



PHARMANUTRA GROUP

PharmaNutra holds 100% of Junia Pharma and Alesco . In 2022 completed the acquisition of 100% of the shares in Akern S.r.l..

In the first quarter 2023 were established PharmaNutra USA and PharmaNutra España, both wholly controlled by PharmaNutra S.p.a..





Distribution of Top Seller group products

2022 AKERN
Science in body composition

2023

2010

2003

Research and development of bioimpedance medical devices and software for body composition analysis

JUNIAPHARMA

Medical products and devices, OTC and dietary supplements for children

OPHARMANUTRA

Medical devices and dietary supplements for adults

2000 NLESCC

Development and manufacturing of unique and innovative proprietary bioactive ingredients



PHARMANUTRA'S UNIQUENESS Intellectual Property Protection

No player in the dietary supplements and medical devices industry has these 4 STRONG PILLARS IN ONE SINGLE COMPANY



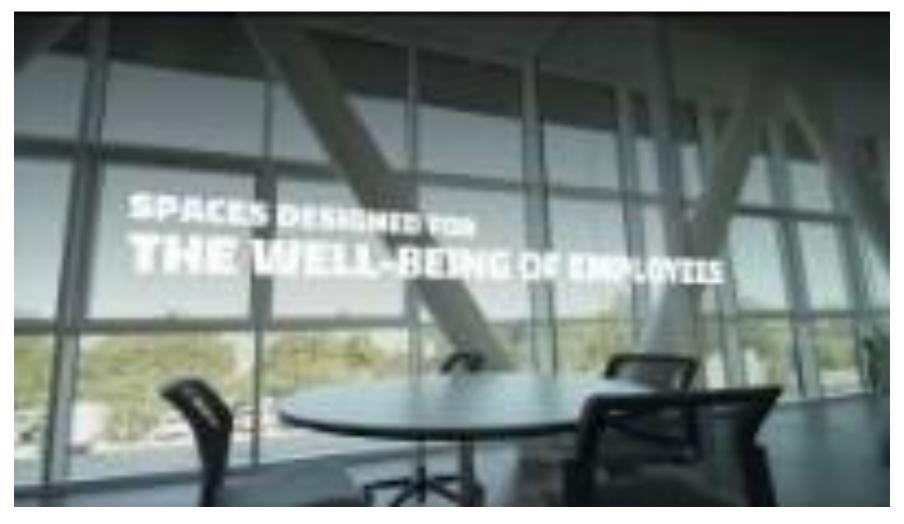




THE NEW HQ

PHARMANUTRA

THE NEW HQ: THE MAKING OF



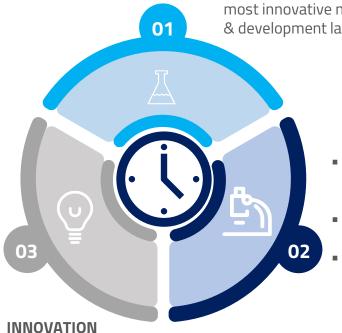




SPEED UP R&D & INNOVATION

NEW LABORATORY

The new HQ will hold one of the most innovative nutritional research & development laboratory in Europe



R&D

Exclusive lab models for the simulation of digestion and uptake of nutrients

EMARKET SDIR

- Increased prototipes in vitro scanning capabilities
- Higher efficacy second generation sucrosomes

- Sucrosomial® vitamines development
- Discovery of novel bone metabolism frontiers
- Newer evidences in new applications on our sucrosomial® iron



R&D FOCUS

PHARMANUTRA



R&D ACTIVITIES





SCIENTIFIC RESEARCH ACTIVITIES

Sucrosomial® Iron has been described as **the most innovative** oral iron in several Consensus Papers

MAIN ON-GOING SCIENTIFIC WORLDWIDE COLLABORATIONS





















BASIC RESEARCH

full paper studies on

Sucrosomial® Iron mechanism of
action and kinetic

full paper study on **Ultramag**®

full paper studies presented at international scientific congresses

new research projects on new proprietary raw materials of Alesco

SCIENTIFIC RESEARCH

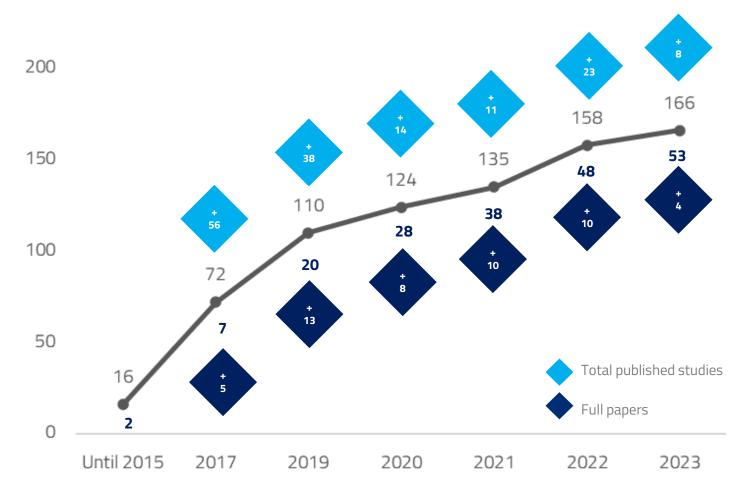
clinical studies
published in the current
year

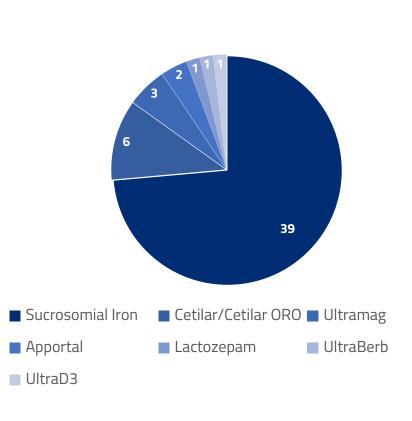
full paper studies
published on international
peer reviewed scientific
journals (about Sideral®,
Cetilar®, Ultramag®,
Apportal®)

on-going clinical studies

24

R&D CLINICAL RESEARCH FIGURES









PHARMANUTRA GROUP'S PRODUCTS & MARKETS



MAIN PRODUCTS













Cetilar















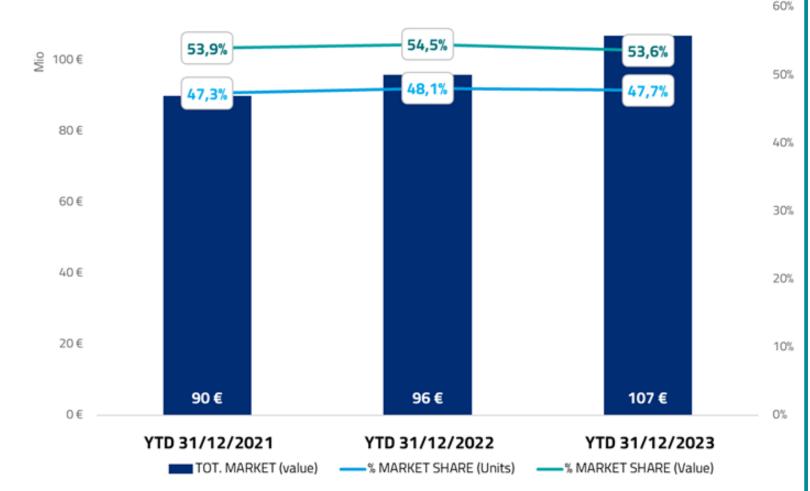






Food Supplements Iron Market and %Sideral® Market Share

IRON SUPPLEMENTS SIDERAL® MARKET SHARE IN ITALY



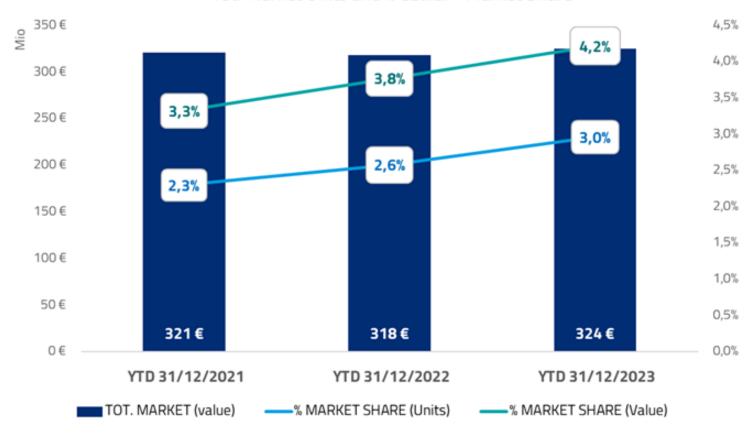
Excluding products that contain only lactoferrin
Source IQVIA





ANTI-INFLAMMATORY TOPICAL CREAM CETILAR® MARKET SHARE IN ITALY

Tot. Market Units and % Cetilar® Market Share



Source IQVIA





WORLDWIDE MARKET

UNITS SOLD 2023

Europe: 3.999 K (+35%)

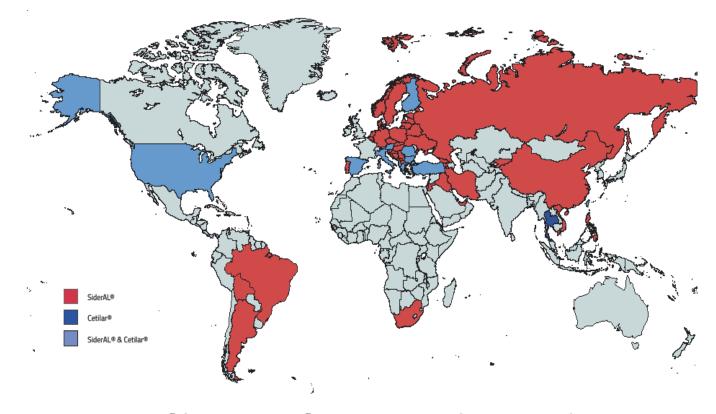
Middle East: 4.630 K (+24%)

South America: 455 K (+70%)

Other: 163 K (-40%)

Italy: 3.300 K (+10%)

TOTAL: 13.700 K(+22%)



Helping to improve **the life's quality** of billions of people in the world is **our main challenge.**

PharmaNutra operates in **85 countries with 50 partners**, carefully selected among the best international pharmaceutical and nutraceutical companies.





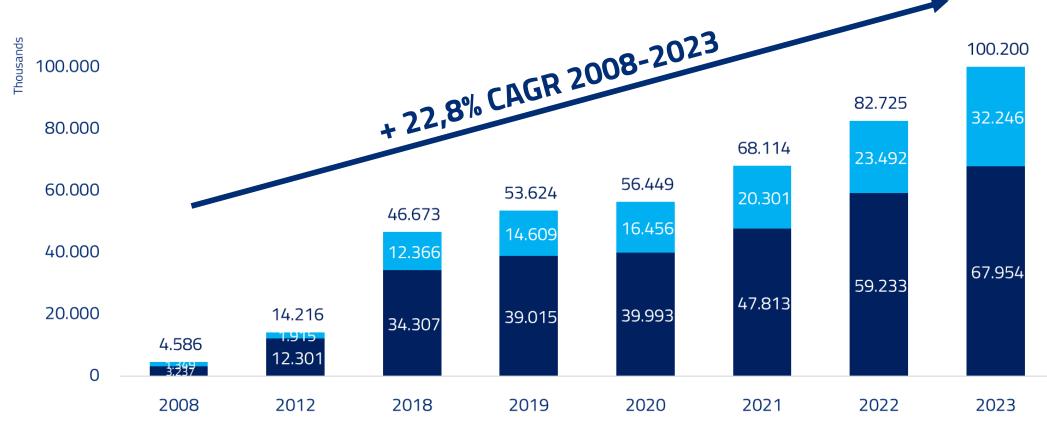
INTERNATIONAL DEVELOPMENT

		(E)
	COUNTRIES	PARTNERS
Contracts	85	50
Active Sales	58	42
On-going Registration	27	8
On-going Negotiation	4	5





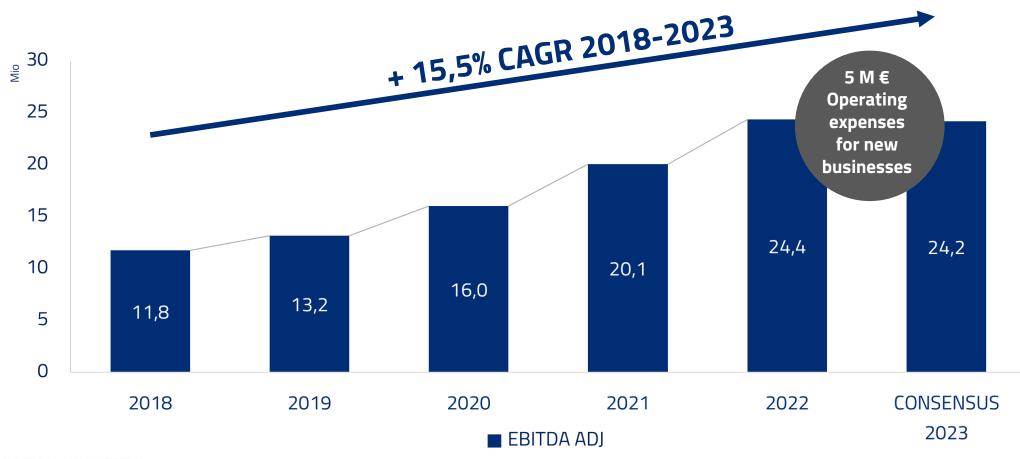
NET REVENUES GROWTH





■ Italy ■ Rest of the world

EBITDA GROWTH







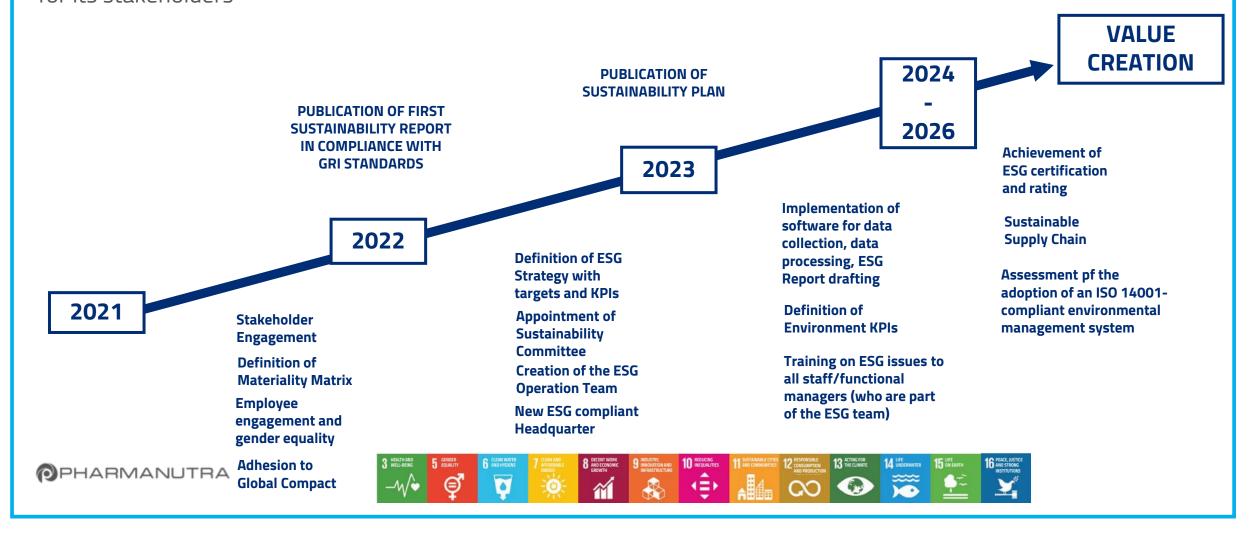
ROAD TO 2030: SUSTAINABILITY & NEW BUSINESS





ESG ROADMAP

Pharmanutra Group has defined a clear roadmap to drive Sustainability with objectives of creating long term value for its stakeholders



GROWTH BOOSTERS

THE NEW GROWTH DRIVERS FOR THE NEXT 5 TO 10 YEARS

THE RIGHT MOMENTUM TO INVEST IN LONG TERM BUSINESS OPPORTUNITIES



Financial strenght



Solid double-digit organic growth trend in terms of sales and profitability

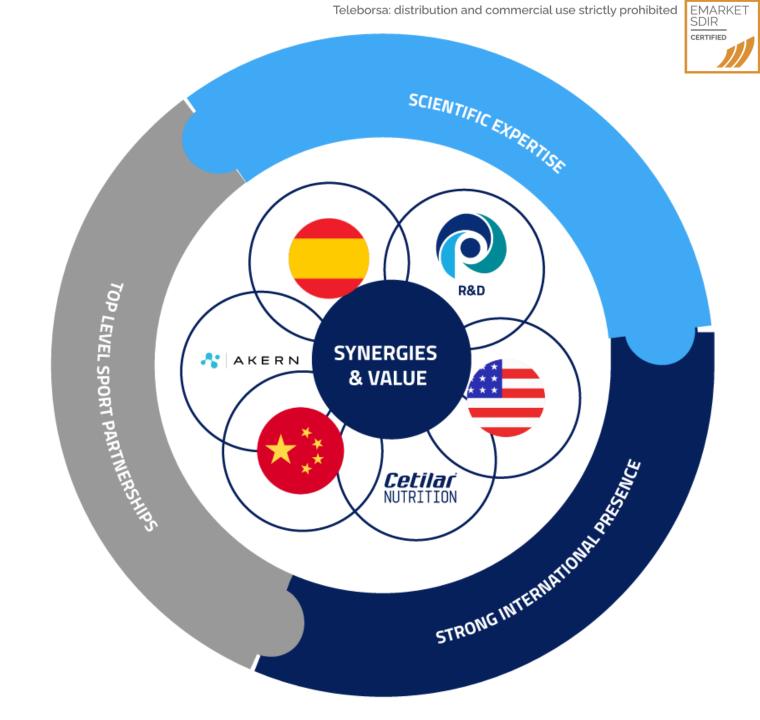


Significant potential market opportunies to exploit



Capabilty to support existing and future investments with sustainable financial risk





ESTIMATED REVENUES RANGE IN FIVE YEARS TIME

