

INTERIM FINANCIAL REPORT AT MARCH 31, 2024





CONTENTS

COMPANY INFORMATION	3
CORPORATE BOARDS	
1. METHODOLOGICAL NOTE	5
2. GROUP STRUCTURE	
3. GHC GROUP FINANCIAL HIGHLIGHTS	8
4. INVESTMENTS	
5. SIGNIFICANT EVENTS AFTER THE END OF THE PERIOD	13
6. OUTLOOK	
7. MANAGEMENT AND CO-ORDINATION	13
8. FINANCIAL STATEMENTS	
9. DECLARATION OF THE EXECUTIVE OFFICER	17



COMPANY INFORMATION

Parent Company Registered Office

Garofalo Health Care S.p.A.

Piazzale Belle Arti, 6 – Rome 00196

Parent Company Legal Details

Subscribed and paid-in share capital Euro 31,570,000

Rome Company's Registration Office – Economic & Administrative Index No.: 947074

Tax Number: 06103021009

VAT Number: 03831150366

Website: http://www.garofalohealthcare.com



CORPORATE BOARDS

ALESSANDRO MARIA RINALDI Chairperson

MARIA LAURA GAROFALO Chief Executive Officer

ALESSANDRA RINALDI GAROFALO Director
CLAUDIA GAROFALO Director
GIUSEPPE GIANNASIO Director
GUIDO DALLA ROSA PRATI Director

GIANCARLA BRANDA Independent Director FRANCA BRUSCO Independent Director FEDERICO FERRO-LUZZI Independent Director LUCA MATRIGIANI Independent Director ALBERTO OLIVETI Independent Director

CONTROL, RISKS AND SUSTAINABILITY COMMITTEE

FRANCA BRUSCO FEDERICO FERRO LUZZI GIANCARLA BRANDA

APPOINTMENTS AND REMUNERATION COMMITTEE

FEDERICO FERRO LUZZI FRANCA BRUSCO ALBERTO OLIVETI

BOARD OF STATUTORY AUDITORS

SONIA PERON Chairperson
FRANCESCA DI DONATO Statutory Auditor
ALESSANDRO MUSAIO Statutory Auditor

ANDREA BONELLI Alternate Auditor
MARCO SALVATORE Alternate Auditor

INDEPENDENT AUDIT FIRM

EY S.P.A.

EXECUTIVE OFFICER FOR FINANCIAL REPORTING

LUIGI CELENTANO

1. METHODOLOGICAL NOTE

This Interim Report was drawn up according to Article 82-ter of the Issuers' Regulation, adopted with motion No. 11971 of May 14, 1999, introduced on the basis of Article 154-ter, paragraphs 5 and 6 of the Consolidated Finance Act ("CFA"). Therefore, the provisions of the international accounting standard covering interim reporting (IAS 34 "Interim Financial Reporting") were not adopted. All amounts are expressed in thousands of Euro, unless otherwise stated.

The publication of the Interim Financial Report at March 31, 2024 is governed by the Regulation of Markets organised and managed by "Borsa Italiana" and, in particular, Article 2.2.3, paragraph 3.

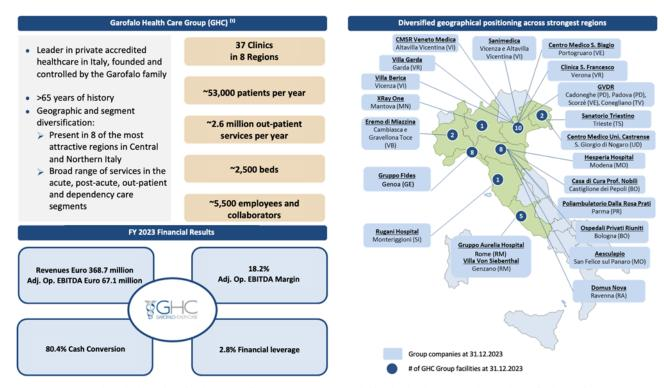
The accounting standards used by the Group are the International Financial Reporting Standards, endorsed by the European Union ("IFRS") and in application of Legislative Decree No. 38/2005 and the other Consob financial statements provisions. The accounting policies and consolidation principles adopted are the same as those utilised for the 2023 Consolidated Annual Financial Statements, to which reference should be made.

The Interim Financial Report at March 31, 2024 was approved by the Board of Directors on May 15, 2024.

2. GROUP STRUCTURE

> Overview of the Group's healthcare facilities

The GHC Group is an Italian accredited private healthcare leader operating, at March 31, 2024, through 37 healthcare clinics, in addition to four clinics owned by Il Fiocco S.c.a.r.l., held 40% by GHC through the subsidiary Fi.d.es Medica S.r.l., offering a comprehensive range of services covering all areas of healthcare thanks to diversified specialties, the use of cutting-edge technologies and highly-qualified personnel.



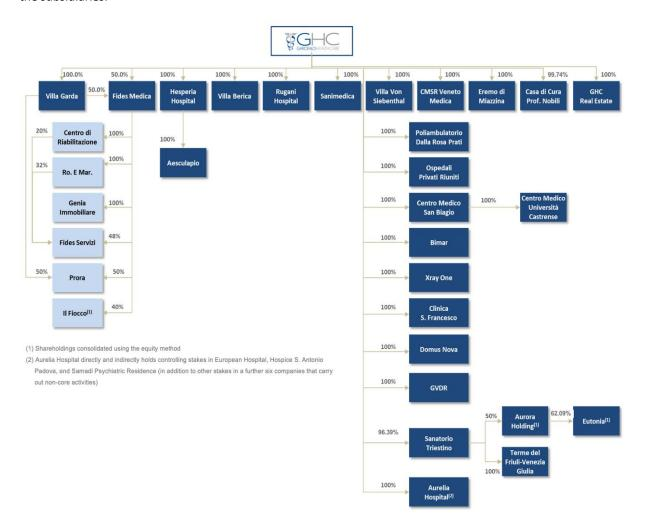
(1) Figures at 31.12.2023 including also the contribution from the acquisition of Sanatorio Triestino in May 2023, and of the 4 clinics based in Rome acquired in November 2023 (Aurelia Hospital, European Hospital, Hospital, Hospital, Hospital, Sanatorio da Padova, Struttura Residenziale Psichiatrica Samadi)

The Group currently operates in regions of northern and central Italy that have been selected as attractive in terms of: i) per capita health spending, ii) above-average per capita income for Italy; iii) sound financial health of the Regional Health Service; and iv) internal transport infrastructure.



> The Garofalo Healthcare Group

The chart below shows the GHC Group's structure at March 31, 2024, including the equity interest held by Garofalo Health Care S.p.A. (hereinafter also "GHC" or the "Company" or the "Parent Company" or the "Holding") in each of the subsidiaries:

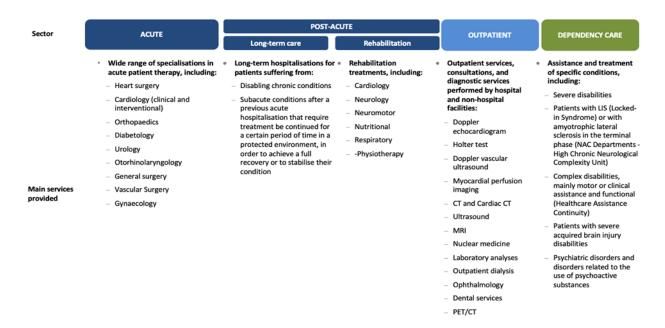


Group activities by sector

The following table breaks down the main specialties provided by the Group by sector and segment (1):

⁽¹⁾ We note that the various types of assistance are classified as belonging either to the Hospital Sector or the Social Services and Dependency Care Sector depending on legislation and the specific region at hand.





Brief description of the companies of the GHC Group

The GHC Group's 37 clinics are diversified by Region and by sector, as shown below.

	no.	no.	no. legal entities	Se	gment
Italian regions	Reporting Entities (24)	Clinics (37)	(legal persons) (37)	Hospital	Social/ Dependency Care
	☐ Villa Berica	1	1	✓	
	☐ CMSR Veneto Medica	1	1		✓
	☐ Sanimedica	1	1		✓
Veneto	□ Villa Garda	1	1	✓	
	☐ Centro Medico S. Biagio	1	2(1)		✓
	☐ Clinica S. Francesco	1	1	✓	
	□ GVDR	4	1		✓
Lombardy	☐ XRay One	1	1		✓
E : 1: 12	☐ Centro Medico Università Castrense	1	1		✓
Friuli Venezia-Giulia	☐ Sanatorio Triestino	1	2 ⁽²⁾	✓	
Piedmont	☐ Eremo di Miazzina	2	1	✓	✓
	☐ Hesperia Hospital	1	1	✓	
	☐ Aesculapio	1	1		✓
Facility Democracy	☐ Casa di Cura Prof. Nobili	1	1	✓	
Emilia-Romagna	☐ Poliambulatorio Dalla Rosa Prati	1	1		✓
	☐ Ospedali Privati Riuniti	2	1	✓	
	☐ Domus Nova	2	1	✓	
Tuscany	☐ Rugani Hospital	1	1	✓	
Liguria	☐ Fides Group ⁽³⁾	8(4)	6 ⁽⁵⁾		✓
=	☐ Villa Von Siebenthal	1	1		
(☐ Aurelia Hospital	1	7 ⁽⁶⁾	✓	•
1 1	☐ European Hospital	1	1	1	
Lazio	☐ Hospice S. Antonio da Padova	1	1	·	✓
Į J	☐ Samadi Residential Psychiatric Care	1	1		· ·
	Facility	1	1		V

- (1) Also includes Bimar S.r.l.
- (2) Also includes Terme del Friuli Venezia-Giulia S.r.l.
- (3) Excluding 4 facilities belonging to Il Fiocco Scrl, a company owned by Fides Medica, whose financial information is consolidated using the equity method
- (4) Fides Group Clinics: Residenza Le Clarisse, S. Marta, S. Rosa, Centro Riabilitazione, Villa S. Maria, Villa Del Principe, Le Note di Villa S. Maria, Villa Fernanda
- (5) Fides Group legal entities: Fides Medica S.r.l., Centro di Riabilitazione S.r.l., RoEMar S.r.l., Genia Immobiliare S.r.l., Prora S.r.l., Fides Servizi S.r.l. (6) Aurelia Hospital also includes other companies performing non-core activities (Ram S.r.l., Finaur S.r.l., Gestiport 86 S.p.A., Axa Residence S.p.A., Video 1 S.r.l., Radio IES



3. GHC GROUP FINANCIAL HIGHLIGHTS

GHC Group Financial Highlights

The Q1 2024 results indicate a significant increase both in terms of revenues and Adjusted Operating EBITDA on the same period of the previous year.

The operating performance indicators for Q1 2024 compared with the same period of 2023 are presented below.

In this regard, the Q1 2024 figures include also the full contribution of Sanatorio Triestino S.p.A.², acquired on May 4, 2023 and of the Aurelia Hospital Group, acquired on November 16, 2023, both not present in Q1 2023.

Consolidated figures	2024		igures 2024 2023		2024 v	2024 vs. 2023	
	Euro '000	%	Euro '000	%	Euro '000	%	
Revenues	126,136	100.0%	92,285	100.0%	33,851	36.7%	
Total operating costs (excl. Adjustments) ³	(101,064)	-80.1%	(73,523)	-79.7%	(27,541)	37.5%	
Adjusted Op. EBITDA	25,072	19.9%	18,762	20.3%	6,310	33.6%	
Other Costs ("Adjustments")	(21)	0.0%	1,040	1.1%	(1,061)	-102.0%	
Operating EBITDA	25,051	19.9%	19,802	21.5%	5,248	26.5%	
Amortisation, depreciation and write-downs	(5,969)	-4.7%	(5,004)	-5.4%	(964)	19.3%	
Impairments and other provisions	(1,481)	-1.2%	(833)	-0.9%	(648)	77.7%	
EBIT	17,601	14.0%	13,965	15.1%	3,636	26.0%	
Net financial charges	(3,490)	-2.8%	(2,215)	-2.4%	(1,274)	57.5%	
Profit before taxes	14,111	11.2%	11,749	12.7%	2,362	20.1%	
Income taxes	(4,022)	-3.2%	(3,060)	-3.3%	(962)	31.5%	
Net Profit	10,089	8.0%	8,690	9.4%	1,400	16.1%	
Group Net Profit	10,059	8.0%	8,689	9.4%	1,371	15.8%	
Minority interests	30	0.0%	1	0.0%	29	0.0%	

2024 Consolidated Revenues Overview

GHC consolidated revenues in Q1 2024 amounted to Euro 126,136 thousand, up 36.7% on Euro 92,285 thousand in the same period of 2023.

² Including majority interest in Terme del Friuli Venezia Giulia s.r.l.

³Adjustments: these include non-recurring revenues and costs and one-off costs (e.g. M&A costs)



The increase in revenues of Euro 33,851 thousand is due for Euro 29,452 thousand to the change in scope (approx. Euro 24.4 million concerning the Aurelia Group and approx. Euro 5.0 million Sanatorio Triestino), and with Euro 4,399 thousand concerning the increased production of the companies at like-for-like consolidation scope.

Consolidated revenues	1Q 2024 Actual	1Q 2023 Actual	1Q24 vs. 1Q23	1Q24 vs. 1Q23
in Euro thousands			Euro '000	
Total	126,136	92,285	33,851	36.7%
of which repayments of "additional COVID costs"	-	1,225	(1,225)	-100.0%
of which Sanatorio Triestino + Aurelia Hospital	29,452	-	29,452	n/a

The increased production of the companies at like-for-like consolidation scope (+4.8% on Q1 2023) was driven by the increase in services provided to private patients and to out-of-region patients, up respectively 7.3% and 10.2% on Q1 2023. This confirms the popularity of the Group's clinics and the increasing demand for healthcare services on the Italian market, in addition to the increased services provided to regional patients under the agreement with the NHS, emerging earlier than in the previous year, partly due to the obtaining of the additional budgets assigned by a number of Regions as they seek to reduce patient waiting lists.

2024 Consolidated Costs Overview

Consolidated operating costs in the first three months of 2024, net of Adjustments, totalled Euro 101,064 thousand, increasing Euro 27,541 thousand (+37.5%) on Euro 73,523 thousand in the same period of 2023.

The increase stems for Euro 25,939 from the change in scope and only for Euro 1,602 thousand from the companies at like-for-like scope, highlighting a less proportional increase in operating costs than revenues, thanks to close control of the main operating costs.

2024 Consolidated Operating EBITDA and Adjusted Operating EBITDA

Consolidated Adjusted Operating EBITDA³ amounted to Euro 25,072 thousand, up 33.6% on Euro 18,762 thousand in Q1 2023. The increase of Euro 6,310 thousand relates for Euro 3,513 thousand to the change in scope, of which approx. Euro 2.5 million concerning the Aurelia Group and approx. Euro 1.0 million Sanatorio Triestino, with Euro 2,797 thousand relating to the companies at like-for-like consolidation scope.

The Adjustments, negative for Euro 21 thousand at March 31, 2024, entirely comprises M&A costs, decreasing on the first quarter of 2023, in which they were positive for Euro 1,040 thousand as the COVID reimbursements related to previous years were received for Euro 1,301 thousand, net of the COVID costs incurred for Euro 234 thousand and M&A costs for Euro 27 thousand.

The Group's Adjusted Operating EBITDA margin was 19.9%.

Consolidated Op. EBITDA and Adj. Op. EBITDA in Euro thousands	1Q 2024 Actual	1Q 2023 Actual	1Q24 vs. 1Q23 Euro '000	1Q24 vs. 1Q23 %
Reported Op. EBITDA	25,051	19,802	5,248	26.5%
+ additional COVID costs (net reimbursements)	0	(1,067)	1,067	-100.0%
+ M&A costs	21	27	(5)	-20.1%
Adjusted Op. EBITDA	25,072	18,762	6,310	33.6%
of which Sanatorio Triestino + Aurelia Hospital	3,513	0	3,513	n/a
Reported Op. EBITDA Margin (%)	19.9%	21.5%	-	-
Adjusted Op. EBITDA Margin (%)	19.9%	20.3%	-	-

2024 Consolidated EBIT overview

EBIT in Q1 2024 totalled Euro 17,601 thousand, increasing Euro 3,636 thousand (+26.0%) on Euro 13,965 thousand in Q1 2023.

This result includes amortisation, depreciation and write-downs in the period of Euro 5,969 thousand, increasing Euro 965 thousand on Q1 2023, mainly due to the change in the consolidation scope, in addition to adjustments and other provisions for Euro 1,481 thousand, increasing Euro 647 thousand on Q1 2023, mainly as a result of the greater provisions for healthcare lawsuits, net of the negative releases. We highlight however that the percentage of adjustments and other provisions was substantially in line with historic trends at 1.2% of revenues.

Consolidated EBIT in Euro thousands	1Q 2024 Actual	1Q 2023 Actual	1Q24 vs. 1Q23 Euro '000	1Q24 vs. 1Q23 %
Reported Op. EBITDA	25,051	19,802	5,248	26.5%
- Amortisation of intangible assets	(277)	(234)	(44)	18.8%
- Depreciation of property, plant & equip.	(5,612)	(4,606)	(1,005)	21.8%
- Write-downs	(80)	(164)	85	-51.5%
Amortisation, depreciation & write-downs	(5,969)	(5,004)	(965)	19.3%
- End of mandate provisions	(6)	(6)	0	0.0%
- Healthcare lawsuit provisions	(1,905)	(663)	(1,242)	187.4%
- Local Health Authority risk provisions	(672)	(424)	(249)	58.7%
- Other risk provisions	(61)	(11)	(50)	n/a
+ Release of provisions	1,164	270	893	n/a
Impairments and other provisions	(1,481)	(834)	(647)	77.6%
= EBIT	17,601	13,965	3,636	26.0%
EBIT Margin (%)	14.0%	15.1%	-	-

2024 Consolidated Net Profit overview

The Net Profit was Euro 10,089 thousand, an increase of Euro 1,400 thousand on Euro 8,690 thousand in Q1 2023.

This amount takes account of net financial charges of Euro 3,490 thousand, increasing Euro 1,274 thousand on Q1 2023, as a result of higher interest rates and of the average debt as a result of the change in scope, and income taxes of Euro 4,022 thousand, increasing Euro 962 thousand on the same period of the previous year, mainly due to the increased pre-tax profit.

Balance Sheet

A breakdown of the Group's condensed consolidated balance sheet at March 31, 2024 and December 31, 2023 is provided below.



Consolidated figures Uses	2024	2023	Δ vs 2023	
Uses	March	December	Euro '000	
Goodwill	156,010	156,007	-	
Intangible and tangible assets	472,620	473,093	(472)	
Financial assets	2,399	4,754	(2,355)	
I Fixed capital	631,026	633,854	(2,827)	
Trade Receivables	124,741	100,994	23,748	
Inventories	5,935	5,583	352	
Trade Payables	(92,906)	(87,853)	(5,053)	
Net Operating Working Capital	37,770	18,724	19,046	
Other assets/liabilities	(44,104)	(38,270)	(5,834)	
II Net Working Capital	(6,333)	(19,546)	13,212	
Net deferred taxes	(60,669)	(59,921)	(749)	
Provisions	(44,319)	(47,755)	3,436	
III Total Uses (NET CAPITAL EMPLOYED)	519,705	506,632	13,073	
IV Net financial debt	206,771	205,743	1,027	
Minority interest net equity	2,050	2,003	47	
Group shareholders' equity	310,885	298,886	11,999	
V Shareholders' Equity	312,935	300,889	12,046	
VI Total sources of financing	519,705	506,632	13,073	

Fixed capital at March 31, 2024 amounted to Euro 631,026 thousand, decreasing Euro 2,827 thousand on December 31, 2023, mainly due to the decrease in financial assets as a result of the redemption of the policies held by Sanatorio in the "Gestione Speciale Ri.ALTO" fund of the Generali Group (Euro 2.3 million).

Net operating working capital at March 31, 2024 of Euro 37,770 thousand increased Euro 19,046 on December 31, 2023, mainly due to the normal and temporary increase of trade receivables as a result of the increased production in Q1 2024 and the receivables not yet collected regarding a portion of the out-of-region production in 2023. It should be noted that these receivables are expected to be collected during the second quarter of 2024, with a resulting positive impact on Net Operating Working Capital.

The increase in net liabilities is mainly due to the declaration of income taxes for the period.

With regards to the other liabilities, COVID-19 resulted in the recognition at consolidated level in 2020 and 2021 of funding advances disbursed by the main regions in which the Group operates. These advances at March 31, 2024 were unchanged on December 31, 2023 and amount to approx. Euro 10,535 thousand.

Net working capital therefore increased Euro 13,212 thousand as a result of the increase in net operating working capital.

Provisions at March 31, 2024 decreased Euro 3,436 thousand on December 31, 2023, due to: (i) the decrease in the Post-employment benefit provision for Euro 3,092 thousand, due mainly to the movement in the rates used for the calculation as per IAS 19 (lower revaluation rate than the discount rate); ii) the decrease in the risks provisions for



Euro 345 thousand, as a result of net accruals (excess of accruals over releases) totalling Euro 1,481 thousand, mainly concerning healthcare risks (Euro 922 thousand) and local healthcare authority risks (Euro 562 thousand), net of capital utilisations for Euro 1,826 thousand, principally concerning healthcare lawsuits (Euro 1,457 thousand) and local healthcare authority risks (Euro 301 thousand).

Net capital employed at March 31, 2024, amounted to Euro 519,705 thousand, an increase of Euro 13,073 thousand on Euro 506,632 thousand at December 31, 2023.

Group Shareholders' Equity at March 31, 2024 totalled Euro 310,885 thousand, increasing Euro 11,999 thousand on December 31, 2023, mainly due to the profit for the period (Euro 10,059 thousand), and the actuarial effect on the post-employment benefit IAS 19 reserve (for Euro 2,033 thousand), net of the acquisition of treasury shares (Euro 77 thousand).

Net Financial Position

The net financial debt was determined in accordance with the framework provided by Recommendation ESMA/32-382-1138 of March 4, 2021 and Consob attention call No. 5/21 of April 29, 2021.

A breakdown of the composition at March 31, 2024 and December 31, 2023 is provided below.

Consolidated figures	2024 March Euro '000	2023 December Euro '000	Δ vs 2023 Euro '000
A Available liquidity	23,597	22,684	912
B Cash equivalents			0
C Other current financial assets	390	409	(19)
D Liquidity	23,986	23,093	893
E Current financial debt	31,103	28,436	2,667
F Current portion of non-current financial debt	38,103	36,201	1,902
G Current financial debt	69,206	64,637	4,569
H Net current financial debt (G - D)	45,220	41,543	3,676
I Non-current financial debt	161,551	164,200	(2,649)
J Debt instruments			0
K Trade payables and other non-current payables			0
L Non-current financial debt (I + J + K)	161,551	164,200	(2,649)
M Total financial debt (H + L)	206,771	205,743	1,027

At March 31, 2024, the Net Financial Position (NFP) of the Garofalo Health Care Group amounts to Euro 206,771 thousand, comprising gross financial debt of Euro 230,757 thousand (Euro 69,206 thousand of current financial debt and Euro 161,551 thousand of non-financial debt) and liquidity of Euro 23,986 thousand. The NFP increased Euro 1,027 thousand compared to December 31, 2023 as a result of the normal dynamics of net working capital, which increased during the first quarter of the year as a result of the higher production compared to the last quarter of the previous year.

4. INVESTMENTS

4.1 Recurring investments

During the first three months of 2024, the Group undertook investments in property, plant and equipment and intangible assets of a recurring nature. These were designed to support the production capacity of the



Group's healthcare facilities and implement technological and the functional upgrades to medical devices and equipment that are essential in maintaining high quality standards in the services offered to patients.

4.2 Capex in long-term development and organisational restructuring

In Q1 2024, the Group continued the preparatory work for a number of investments in capex of a non-recurring nature within the framework of long-term development and organisational restructuring, with expansion projects designed to increase production capacity and diversify the type of services offered. These include, for example, the building of the new Cardiovascular Heart Centre at Aurelia Hospital.

It should be noted that in January 2024, GHC Real Estate finalised the purchase of the property where the subsidiary Aesculapio's operations are undertaken.

5. SIGNIFICANT EVENTS AFTER THE END OF THE PERIOD

There were no subsequent events to quarter-end.

6. OUTLOOK

The sharp increase in private "out-of-pocket" activity recorded by the Group during both 2023 and early 2024 is clear confirmation of exponentially growing healthcare needs.

In this context, the Group will continue to fully execute its accredited activity, also including the increased resources which have already been partly allocated to reduce the waiting lists and also particularly strengthening and developing its private "out-of-pocket" patient activities.

With reference to the Aurelia Hospital Group, the actions undertaken by the GHC Group enabled in Q1 2024 an improved performance on 2023, which was considerably affected by the liquidation process that arose due to irreconcilable disagreements among shareholders. For the remainder of 2024, GHC expects the efficiency and reorganisation activities to yield the expected benefits by further improving the margins of the acquired facilities. In this regard, it should also be noted that the Lazio Region, with a resolution of December 28, 2023, recognised an extrabudget of €1.6M in favour of Aurelia Hospital starting from 2024, with the allocation of additional 16 authorised and accredited General Medicine beds, to date already in full occupancy.

Finally, GHC confirms its medium-term objective in relation to the new acquired companies, which envisages the achievement - progressively over the next few years - of a margin aligned with that expressed by the other complex hospital facilities of the Group.

7. MANAGEMENT AND CO-ORDINATION

Garofalo Health Care S.p.A is not subject to direction and co-ordination by another entity. Garofalo Health Care S.p.A is responsible for direction and co-ordination of all its subsidiaries.



8. FINANCIAL STATEMENTS

BALANCE SHEET

	For the period ended March 31	For the year ended December 31
in Euro thousands	2024	2023
Goodwill	156,010	156,007
Other intangible assets	219,658	219,258
Property, plant and equipment	252,126	252,989
Investment property	836	846
Equity investments	1,386	1,386
Other non-current financial assets	1,010	3,368
Other non-current assets	1,635	2,238
Deferred tax assets	14,080	14,850
TOTAL NON-CURRENT ASSETS	646,741	650,942
Inventories	5,935	5,583
Trade receivables	124,741	100,994
Tax receivables	6,410	7,939
Other receivables and current assets	8,659	7,652
Other current financial assets	390	409
Cash and cash equivalents	23,597	22,684
TOTAL CURRENT ASSETS	169,731	145,260
TOTAL ASSETS	816,472	796,202

	SDIR
	CERTIFIED
5 (-	
GARO	
2077.5	

	For the period ended March 31	For the year ended December 31
in Euro thousands	2024	2023
Share capital	31,570	31,570
Legal reserve	614	614
Other reserves	268,642	245,903
Group Net Profit	10,059	20,799
TOTAL GROUP SHAREHOLDERS' EQUITY	310,885	298,886
Non-controlling interests capital and reserves	2,020	1,929
Minority interest result	30	74
TOTAL SHAREHOLDERS' EQUITY	312,935	300,889
Employee benefits	16,413	19,505
Provisions for risks and charges	27,906	28,251
Non-current financial payables	161,551	164,200
Other non-current liabilities	4,007	4,182
Deferred tax liabilities	74,749	74,770
TOTAL NON-CURRENT LIABILITIES	284,626	290,908
Trade payables	92,906	87,853
Current financial payables	69,206	64,637
Tax payables	7,516	4,475
Other current liabilities	49,284	47,442
TOTAL CURRENT LIABILITIES	218,912	204,406
TOTAL LIABILITIES & SHARE. EQUITY	503,538	495,313
TOTAL SHAREHOLDERS' EQUITY AND LIABILITIES	816,472	796,202



INCOME STATEMENT

	For the period ende	For the period ended March 31		
in Euro thousands	2024	2023		
Revenues from services	124,265	89,568		
Other revenues	1,871	2,717		
TOTAL REVENUES	126,136	92,285		
Raw materials and consumables	19,077	12,515		
Service costs	47,815	36,925		
Personnel costs	28,291	19,084		
Other operating expenses	5,903	3,959		
TOTAL OPERATING COSTS	101,085	72,483		
TOTAL EBITDA	25,051	19,802		
Amortisation, depreciation and write-downs	5,969	5,004		
Impairments and other provisions TOTAL AMORTISATION, DEPRECIATION, WRITE-DOWNS, PROVISIONS AND OTHER ADJUSTMENTS	1,481 7,450	833 5,838		
EBIT EBIT	17,601	13,965		
Financial income	45	13,303		
Financial charges	(3,535)	(2,221)		
TOTAL FINANCIAL INCOME AND CHARGES	(3,490)	(2,215)		
PROFIT BEFORE TAXES	14,111	11,749		
Income taxes	(4,022)	(3,060)		
NET PROFIT FOR THE PERIOD	10,089	8,690		
Attributable to:				
Group	10,059	8,689		
Minority interests	30	1		

CASH FLOW STATEMENT

In Euro thousands	Ma	March	
	2024	2023	
OPERATING ACTIVITIES			
Profit for the period	10,089	8,69	
Adjustments for:			
- Amortisation and depreciation	5,890	4,84	
- Provisions for employee benefit liabilities	109	17	
- Provisions net of releases for risks and charges	1,481	83	
- Provisions net of releases for doubtful debt provision	80	16	
- Interest from discounting	283	31	
- Other non-cash adjustments	2,610	1,62	
- Change in other non-current assets and liabilities	487	(187	
- Net change in deferred tax assets and liabilities	107	21	
- Payments for employee benefits	(637)	(281	
- Payments for provisions for risks and charges	(1,826)	(603	
Changes in operating assets and liabilities:			
(Increase) decrease in trade and other receivables	(23,827)	(17,140	
(Increase) decrease in inventories	(352)	(196	
Increase (decrease) in trade and other payables	5,053	1,43	
Other current assets and liabilities	4,723	2,723	
NET CASH FLOW FROM OPERATING ACTIVITIES (A)	4,268	2,62:	
CASH FLOW FROM INVESTING ACTIVITIES			
Investments in intangible assets	(306)	(360	
Investments in tangible assets	(4,472)	(3,365	
(Investments)/disposals in financial assets	2,300	(21	
Sale of tangible assets	8	13	
CASH FLOW ABSORBED BY INVESTING ACTIVITIES (B)	(2,470)	(3,733	
CASH FLOW FROM FINANCING ACTIVITIES			
Repayment of medium/long-term loans	(784)	(153	
Issue/(repayment) of short-term loans	1,542	4,480	
Changes in other financial payables	(1,565)	(1,438	
(Acquisition) treasury shares	(77)	(450	
NET CASH FLOW GENERATED/(ABSORBED) FROM FINANCING ACTIVITIES (C)	(885)	2,43	
TOTAL CASH FLOWS (D=A+B+C)	913	1,32	
CASH & CASH EQUIVALENTS AT BEGINNING OF PERIOD (E)	22,684	31,38	
CASH & CASH EQUIVALENTS AT END OF PERIOD (F=D+E)	23,597	32,70	
Additional information:			
Interest paid			
Income taxes paid			

9. DECLARATION OF THE EXECUTIVE OFFICER

The Executive Officer for Financial Reporting of the company Garofalo Health Care S.p.A., Mr. Luigi Celentano, declares in accordance with Article 154-bis of Legislative Decree No. 58 of February 24, 1998, that the accounting information

Teleborsa: distribution and commercial use strictly prohibited

Interim Financial Report at March 31, 2024



contained in this Interim Financial Report at March 31, 2024 corresponds to the underlying accounting documents, records and entries.

Rome, May 15, 2024

Executive Officer for Financial Reporting

(Mr. Luigi Celentano)