



COMPANY PRESENTATION

INTERMONTE

December 5th , 2024

ELEN THE FUTURE IN A REAL

Member of Euronext Tech Leaders



EURONEXT

ELEN

DISCLAIMER

Certain statements in this slide show, including those addressing the Company's beliefs, plans, objectives, estimates or expectations of possible future results or events, are forward-looking statements. Forward-looking statements involve known or unknown risks, including general economic and business conditions, and conditions in the industry we operate and may be affected should our assumptions turn out to be inaccurate. Consequently, no forward-looking statement can be guaranteed and actual future results, performance, or achievements may vary materially from those expressed or implied by such forward-looking statements. The Company undertakes no obligation about the contents nor to update the forward-looking statements to reflect events or circumstances that may arise after the date hereof.





EMARKET SDIR



AGENDA



1. Overview

- 2. Markets and Growth Drivers
- 3. Our Strategy and Market Approach
- 4. Financial Highlights
- 5. Current Outlook
- 6. Multiples & Comparables



OVERVIEW



OVERVIEW



A PRIMARY PLAYER PROVIDING MEDICAL, INDUSTRIAL AND CONSERVATION LASER SOLUTIONS WORLDWIDE



Hi-Tech industrial group providing laser solutions with proprietary technologies and know how developed over 40 years

Listed on Euronext STAR Milan of Italian Stock Exchange since year 2000 and member of Euronext Tech Leaders

Within Worldwide leaders in its space

Active worldwide on several laser application segments and markets...



...progressively widening its globalwide presence achieving continuous growth over the years



OUR APPROACH



>40 YEARS OF EXPERIENCE



SUBSIDIARIES



8 COUNTRIES WITH DIRECT PRESENCE



EMARKET SDIR

14 PLANTS

WE CREATE LIGHT, ENERGY, WAVES



MEDICAL

Our energy based systems improve people's well-being and life quality.

In the SURGICAL SECTOR, our minimally invasive technology systems minimize pain, side effects and risks of surgical procedures and hospitalization days.

In the AESTHETIC SECTOR, our systems satisfy the growing desire of individuals to improve their appearance also reducing pathological or painful imperfections.



INDUSTRIAL

MARKING SYSTEMS LASER CUTTING and Our productivity of our customers Improve the manufacturing plants also limiting the environmental impact of manufacturing processes minimizing waste, fumes generated by the process, use of chemical additives, and allowing to eliminate the need for inks, solvents or glues within the process.



Our LASER SYSTEMS PRESERVE artworks of the universal heritage of our communities.



OUR APPROACH





ENVIRONMENT



6 Photovoltaic systems active in 23 2 New photovoltaic plants for 2024





10% Self-produced electrical energy share of the 2023 total consumption



Electrical energy purchased from renewable sources with respect to 2023 total consumption



OUR HISTORY



80s

Production of $\mathrm{CO}_{\rm 2}$ lasers for dermatology, surgery and therapy

1981

Incorporation of El.En.S.n.c

90s

Development of short pulse Nd:YAG lasers for dentistry and minimally invasive surgery treatments

<u> 1990 - 1993</u>

Incorporation of Deka MELA S.r.l., Lasit S.p.A. e Cutlite Penta S.r.l.

1998

Smartepil (Deka Mela S.r.l.) - first long pulse Nd:Yag laser for dermatology and hair removal

2000

El.En.S.p.A. listed on the italian stock market

2002

Smartlipo (Deka Mela S.r.l. **laserlipolisi**[•]: localized removal of adipose deposits with minimally invasive treatment

Acquisition of Cynosure Inc.

2003

Smartxide DOT[•] Therapy (Deka Mela S.r.l.) dermatological surgery, anti-aging treatments, removal of pigmented lesions and scars

Acquisition of Asclepion GmbH

2004

Acquisition of Quanta System

2005

Acquisition of Asa

Cynosure IPO on Nasdaq

2007

Incorporation of a JV in China: Wuhan Penta Chutian Co.Ltd

Incorporation of Cutlite Do Brasil Alta Tecnologia Ltda

2008

Mediostar XT (Asclepion GmbH) esthetics and hair removal.

Industrial sector El.En. – creation of the BLADE RF CO₂ BLADE RF laser sources family

Litho (Quanta System S.p.A.) surgical, treatment of kidney stones

2009

Plus RF (Cutlite Penta S.r.l.) with RF El.En. sources for metacrilate and wood cutting systems

Incorporation of Esthelogue S.r.l.

2010

Smartxide² (Deka Mela S.r.l.) laser system with CO₂ radio frequency (RF) laser sources for dermatological surgery and aesthetics

2011

Mediostar Next (Asclepion GmbH) aesthetics, hair removal



OUR HISTORY



2012

Monna Lisa Touch[™] (Deka Mela S.r.l.) for the treatment of vaginal atrophy

Cyber (Quanta System S.p.A.) surgery, Lithotripsy and BPH

<u>2013</u>

Incorporation of second JV Penta Laser Equipment (Wenzhou) Co.Ltd

<u>2015</u>

Bolt (Penta Chutian e Wenzhou - China) enhanced system for laser metal cutting

Discovery Pico (Quanta System S.p.A.) tattoo and pigmented lesions removal and dermatological treatments

HIRO TT (ASA S.r.l.) painful pathologies of the muscle and skeleton

Fiber Plus (Cutlite Penta S.r.l.) first metal cutting laser system equipped with fiber laser source

2016

Motus AX with Moveo (Deka Mela S.r.l.) hair removal, removal of pigmented lesions

Juliet[•] (Asclepion GmbH) for the treatment of vaginal atrophy

Deka M.E.L.A. S.r.l. and Quanta System S.p.A. join their commercial brand names into **Reinassance**^{*} for the Italian market

2017

Industrial sector $\rm RF~1222~CO_2~RF$ laser source "The Big Boy"

2018

ONDA Coolwaves[•](Deka Mela S.r.l.) the first microwaves technology system for body contouring

2019

The Chinese subsidiary Penta Laser Equipment (Wenzhou) Co.Ltd incorporates Penta Laser Technology (Shangdong) Co.Ltd

Acquisition by Quanta System of Galli S.r.l. a precision mechanical components manufacturing facility.

2020

Schwarzy (magnetotherapy) Red Touch (dermatology) Again (hair removal) Dr.Arnold (magnetotherapy)

2021

Lasit Laser Polska incorporated by Lasit in Poland Glide (dermatology)

Chrome Laser Station (dermatology)

2022

Lasit Laser Iberica incorporated by Lasit in Spain

Acquisition by Penta Laser Zhejiang of Shenzhen KBF Laser Tech Co. Ltd

2023

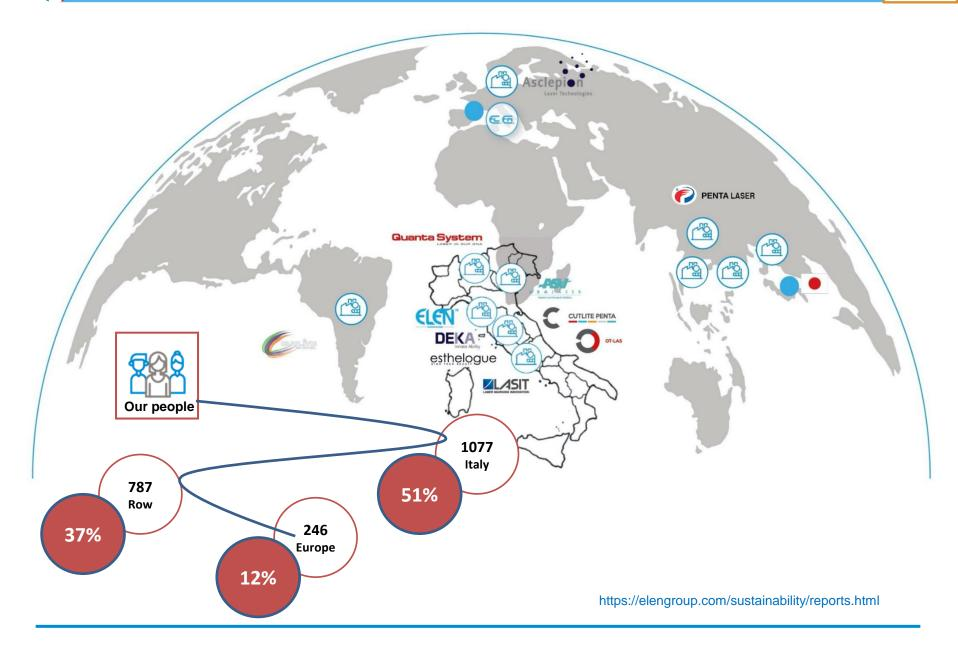
Lasit Laser Deutschland GmbH incorporated by Lasit in Germany

Lasit Laser UK Ltd incorporated by Lasit in UK

CERTIFIED



EL.EN. WORLDWIDE





UNMATCHED INNOVATION PIPELINE

Pigmented lesions

Hair removal/ Vascular lesions









CERTIFIED

Compact sheet metal cutting system



ELEN[®] **GROWTH HISTORY REVENUES** Cagr 11/23: +14% in Euro million 2011 2012 2013 2014 2015 2016 2017 2018 2019 2020 2021 2022 2023 2024e EBIT Cagr 11/23: +25% 2023 2024e

Teleborsa: distribution and commercial use strictly prohibited

ted EMARKET SDIR CERTIFIED



MARKETS AND GROWTH DRIVERS

ELEN™

LASER SURGERY MARKET TRENDS



MINIMALLY INVASIVE SURGERIES:

- Painless procedures
- Lower risks and side effects
- Shorter hospital stays/Faster recovery
- Savings by Private & National Health Systems
- Attractive ROI for surgical services providers
- Rapidly Growing Urology laser market
- Consumables revenue stream in Urology



MEDICAL AESTHETICS MARKET TRENDS

- Aging demographics and increasing focus on improving appearance and youthfulness
- Growing interest in non-invasive or minimally invasive procedures and awareness of energybased aesthetic treatments
- Growing global obesity rate

ELEN[®]

- Reduction in procedure costs, attracting a broader patient base
- Aesthetic procedures becoming part of lifestyle and increasingly part of people's wellbeing
- Rapid growth expected





ELEN[™]

MARKET RESEARCHES GROWTH ESTIMATES

GLOBAL MEDICAL LASER MARKET

- Mordor Intelligence
- Fortune business insights
- Global Market Insights
- Research and Markets CAGR 13,2% to 2030

With an estimated market size of \simeq \$5 Bln in 2021 including:

- Ophthalmology Dermatology Aesthetics- Dentistry
- Surgical -Gynecology Urology Cardiovascular

AESTHETIC LASER AND ENERGY DEVICES MARKET

Research and Markets

CAGR 9,45% 2023- 2028 \$ 3,7Bn 2023 Market Size

CAGR 13,4% to 2028

CAGR 13,1% to 2030

CAGR 14,5% to 2032

Tecnavio

CAGR 10,9% 2023- 2028 \$ 3,9Bn 2023 Market Size



CERTIFIED



ELEN™

INDUSTRIAL LASER MARKET TREND



Laser cutting applications:

- Laser power increase + Cost reduction: enhanced flexibility, productivity and quality standards in manufacturing processes
- New application verticals
- Building and construction







Laser marking:

- Products identification and traceability
- Minimal environmental impact

Laser processing market:

- Size: \$17,48 billion in 2021
- Expected CAGR to 2030: 9,1%

Source: Grand view research



OUR STRATEGY AND MARKET APPROACH



OUR KNOWLEDGE




Technical Knowledge Application Expertise Electronics Aesthetics LASER Optics Surgery **Photonics** Dermatology **Mechanics** Physiotherapy Fluid dynamics Cutting 50 g (Power electronics Marking Software Art Conservation



THE LASER ADVANTAGE







- Flexibility
- Speed
- Power
- Precision
- Selectivity
- Effectiveness



EMARKET SDIR



EMARKET SDIR

ELEN™

MID-TERM STRATEGIC VISION BASED ON:

- Continuous investment in R&D: maintaining the unmatched wideness of our product range by innovating existing technologies and developing new ones
- Cooperation with primary research institutions and KOL'S
- Excellent coverage of the target markets based on the widespread and loyal distribution network created over the years
- Focus on innovative products release, technical support and continuous training to our customers
- Unique Multi brand approach





WIDE RANGE OF PRODUCTS IN MEDICAL SECTOR

Hair removal



Body Contouring





Tattoo removal & Pigmented lesions



Skin Rejuvenation





Physiotherapy

CERTIFIED



Urology





Dermatology



Gynecology

CERTIFIED



.. AND IN INDUSTRIAL SECTOR











FINANCIAL HIGHLIGHTS

CERTIFIED



INCOME STATEMENT – 9M 2024

Euro '000	30/09/23	%	30/09/24	%	Var. %
	unaudited		unaudited		
Medical	287.954	58,4%	294.013	63,1%	2,1%
Industrial	205.057	41,6%	172.212	36,9%	-16,0%
Revenues	493.011	100,0%	466.225	100,0%	-5,4%
Gross margin	187.211	38,0%	190.282	40,8%	1,6%
Operating Expenses	44.393	9,0%	45.167	9,7%	1,7%
Staff espenses	80.938	16,4%	83.123	17,8%	2,7%
EBITDA	61.880	12,6%	61.992	13,3%	0,2%
Depr., amort., accruals	10.102	2,0%	11.111	2,4%	10,0%
EBIT	51.778	10,5%	50.881	10,9%	-1,7%
Net financ.income(charges)	(866)	-0,2%	(1.621)	-0,3%	87,2%
Other income (expense) net	(42)	0,0%	4.551	1,0%	
EBT	50.870	10,3%	53.810	11,5%	5,8%
	31/12/23		30/09/24 unaudited		
Net financial position	54.586		73.872		

CERTIFIED



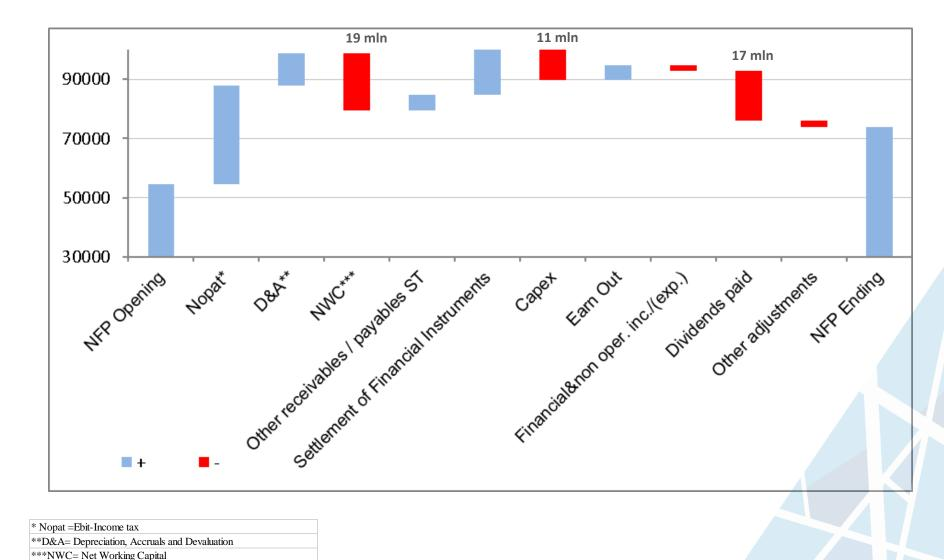
INCOME STATEMENT – Q3 2024

Euro '000	Q3-2023	%	Q3-2024	%	Var. %
	unaudited		unaudited		
Revenues	147.386	100,0%	153.263	100,0%	4,0%
Gross margin	55.738	37,8%	61.476	40,1%	10,3%
Operating Expenses	13.772	9,3%	13.773	9,0%	0,0%
Staff espenses	25.741	17,5%	27.103	17,7%	5,3%
EBITDA	16.226	11,0%	20.601	13,4%	27,0%
Depr., amort., accruals	3.322	2,3%	3.900	2,5%	17,4%
EBIT	12.903	8,8%	16.700	10,9%	29,4%
Net financ.income(charges)	162	0,1%	(1.153)	-0,8%	
Other income (expense) net	(38)	0,0%	(234)	-0,2%	522,8%
EBT	13.028	8,8%	15.313	10,0%	17,5%

CERTIFIED



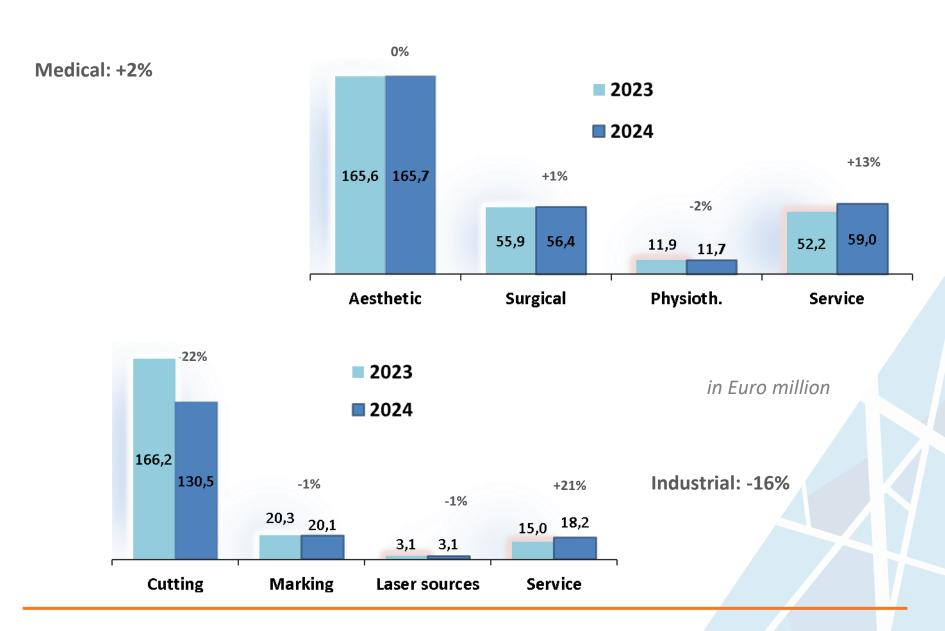
Cash Flow – 9M 2024



CERTIFIED

ELEN

Revenue Breakdown by Business

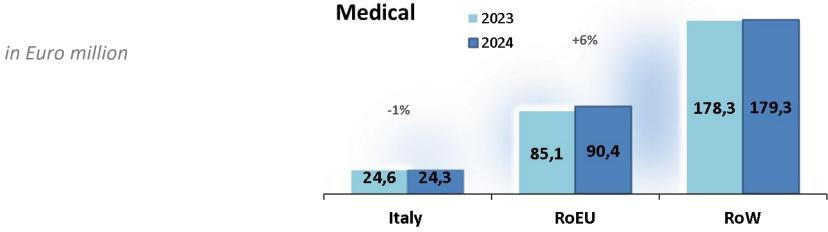


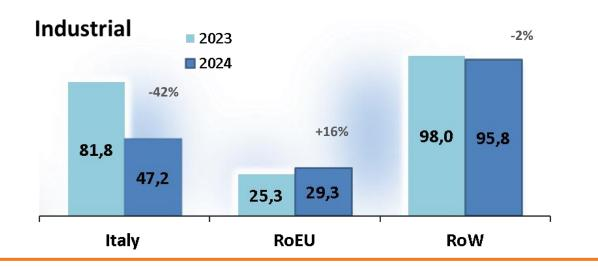
Revenue Breakdown by Area



EMARKET SDIR

CERTIFIED





ELEN





CUTTING DIVISION – 9M 2024

SDIR
CERTIFIED

	30/09/23	%	30/09/24	%	Var.%
 Euro '000	unaudited		unaudited		
Revenues	176.026		142.784		-18,9%
EBITDA	2.404	1,4%	5.218	3,7%	117,1%
EBIT	(604)	-0,3%	1.544	1,1%	
	31/12/23	%	30/09/24		
	unaudited		unaudited		
NFP	(26.467)		(21.257)		
				_	
Headcount	943		916	_	



CURRENT OUTLOOK



EMARKET SDIR

CERTIFIED



2024 Guidance

EBIT 2024 > EBIT 2023





MULTIPLES & COMPARABLES



MULTIPLES

Stockholder's Equity per share	4,9
Dries / Deak/Jalue Adi	2 5
Price / Book Value Adj.	2,5
EV /EBIT (90% EBIT)	14,7
EV / Sales (90% Sales)	1,6

El.En. Market Cap.	974,5 @ €12,17
Net financial position	73,9 @ 30/09/24
Financial investments m/l term	7,6 @ 30/09/24
Enterprise Value	893,0



MULTIPLES



Sept 30th, 2024

Medical/Aesthetic	Price on Dec.2, 2024	Revenue	Var.% Rev.	EBIT	EBIT %	МК.Сар.	EV	EV/Sales (*)	EV/EBIT (*)	P/Book Value
Cutera	\$0,45	\$106	-35%	\$(77)	-73%	\$7	\$381	2,7	n.a.	n.a.
InMode	\$19,60	\$297	-19%	\$85	29%	\$1.480	\$800	2,0	7,1	2,0
Beauty Health	\$1,53	\$251	-17%	\$(61)	-24%	\$189	\$399	1,2	n.a.	3,2
Venus	\$0,31	\$49	-16%	\$(21)	-42%	\$2	\$36	0,6	n.a.	0,2
Sisram Medical (2)	\$0,41	\$169	-2%	\$17	10%	\$198	\$175	0,5	5,2	0,4
Classys	€32,04	€115	22%	€59	51%	€2.256	€ 2.208	14,5	28,2	9,7
Industrial]									
IPG Photonics Co.	\$78,76	\$743	-25%	\$(222)	-30%	\$3.370	\$2.358	2,4	n.a.	1,6
Han's Laser	¥26,79	¥10.047	8%	¥146	1%	¥27.010	¥26.988	2,0	138,6	1,7
Bystronic (2)	CHF 330	CHF 331	-29%	-CHF 23	-7%	CHF 599	CHF 198	0,3	n.a.	0,9
Amada (2)	1.455 JPY	201.376 JPY	4%	24.399 JPY	12%	493.110 JPY	404.563 JPY	1,0	8,3	0,9
Yamazaki	295 JPY	2.311 JPY	22,0%	69 JPY	3%	1.330 JPY	2.186 JPY	0,7	23,8	0,9
HuaGong Tech	¥36,47	¥8.967	25%	¥694	8%	¥35.980	¥37.700	3,2	40,8	3,6
El.En. (1)	€ 12,17	€466	-5%	€51	11%	€974	€ 893	1,6	14,7	2,5

(1) EV and multiplies as for previous slide

(2) Financials @ 30.06.2024

(*) Revenue, Ebit and earnings annualized

CERTIFIED



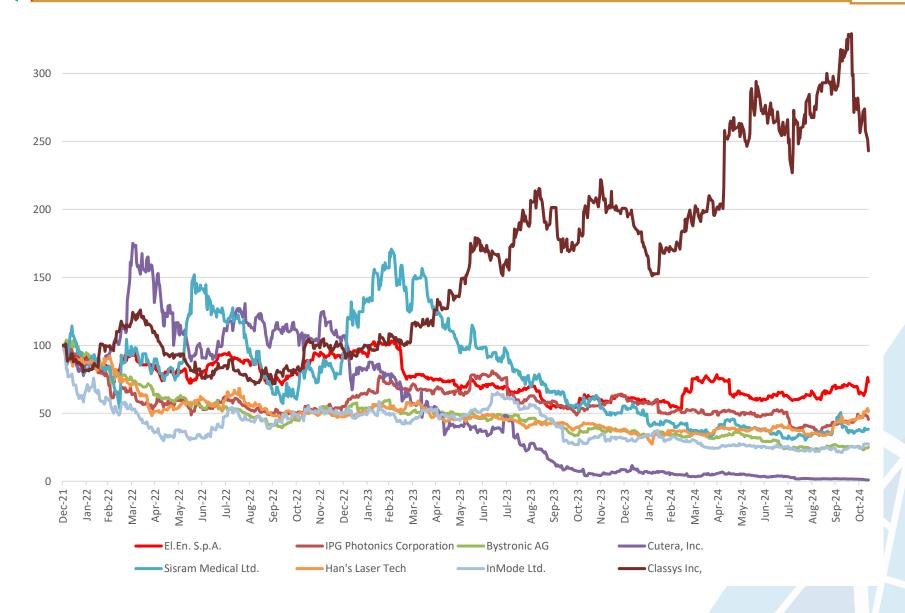
El.En. vs. FTSE Star Italy



EMARKET SDIR certified



PEERS



EMARKET SDIR CERTIFIED



CONTACTS

El.En. S.P.A. Enrico Romagnoli Investor Relations Manager tel. +39 055-8826807 E-mail: <u>finance@elen.it</u>

POLYTEMS HIR

Financial Communication, IR and Press Office **Bianca Fersini Mastelloni** - b.fersini@polytemshir.it **Silvia Marongiu** - <u>s.marongiu@polytemshir.it</u> Tel. +39 06-69923324