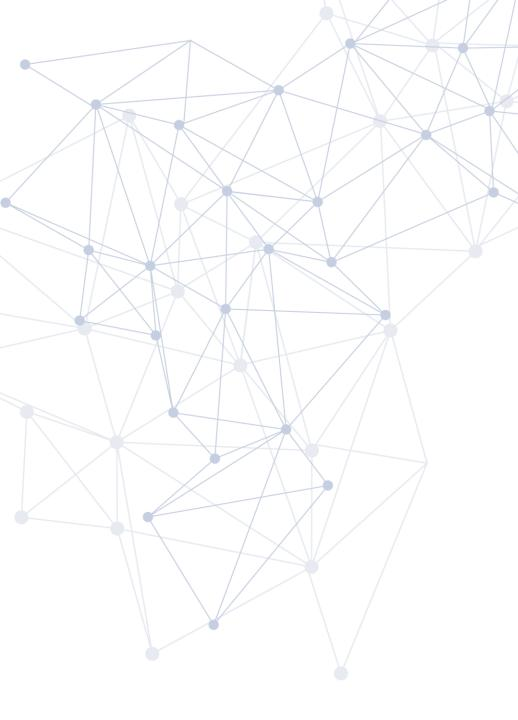


# FY 2024 Results Conference Call

MARCH 20<sup>TH</sup>,2025





# FY 2024 & Q4 2024 Results





# **Q4 2024 Results**, €m

REVENUES **€127.4** +10.5% GOM **€56.6** 44.5% (+6.2 pp) Adj. EBITDA **€16.7**13.1%
(+8.8 pp) NET RESULT **€1.2** 0.9% (+2.0 pp)

# FY 2024 Results, €m

REVENUES **€493.8** -4.8% GOM €207.8 42.1% (+1.4 pp) Adj. EBITDA **€44.5** 9.0% (+0.2 pp) NET RESULT **€13.7**2.8%
(+1.0 pp)

**Net Debt at €9.5M** 

# **Group Revenues by Geography and Market Segment**



# **Q4 Revenues by Geo and Market Segment**, €m

	EMEAI			AMERICAS			APAC			Total Datalogic		
	2024	2023*	Var %	2024	2023*	Var %	2024	2023*	Var %	2024	2023*	Var %
Data Capture	41.2	35.0	17.6%	39.7	28.1	41.2%	7.8	6.5	20.5%	88.6	69.6	27.4%
Industrial Automation	24.9	28.6	(13.1%)	8.8	10.8	(18.3%)	5.1	6.4	(20.0%)	38.8	45.7	(15.3%)
Total Datalogic	66.0	63.6	3.8%	48.5	38.9	24.7%	12.9	12.8	0.4%	127.4	115.3	10.5%

# **FY Revenues by Geo and Market Segment**, €m

	EMEAI			AMERICAS			APAC			Total Datalogic		
	2024	2023*	Var %	2024	2023*	Var %	2024	2023*	Var %	2024	2023*	Var %
Data Capture	167.0	172.3	(3.1%)	130.7	114.2	14.4%	33.9	32.1	5.4%	331.6	318.6	4.1%
Industrial Automation	104.9	118.1	(11.1%)	34.3	46.6	(26.4%)	23.0	35.4	(35.1%)	162.2	200.1	(18.9%)
Total Datalogic	271.9	290.4	(6.3%)	165.0	160.8	2.6%	56.8	67.5	(15.8%)	493.8	518.7	(4.8%)

<sup>\*</sup> Restatement with some commercial costs reclassified from S&D expenses to Revenues reduction



# **New Products Launches and Innovation**



## **Hand Held Scanners**

# **Fixed Retail Scanners**

# Mobile

# **Stationary Industrial Scanners**

**DL.Code Spring Rel.** 

V1.0







SH4 Active/Passive



**UFT Series** 



**SLS PROFISafe** 

S3N pigtail **LGS-N25 & LGS-A10** Smart-VS+ Rel. 1.5



MX-G2000



**PS9600 USB Cradle** 



MAGELLAN™ 900i



Healthcare

Memor 30/35 Family



Memor™ 11

Memor<sup>™</sup> 11 Family and Skorpio<sup>™</sup> X5 with Android 13 Rel.





«Special» PS9600 RFID

- R&D cash out at 13.3%
- FY Vitality Index at 19.7% (33.9% in Q4) vs 7.4% in 2023
- #14 new products introduced in the market

# Q4 & FY 2024 P&L



		Q4		FY			
€m	2024	2023*	Var %	2024	2023*	Var %	
Revenues	127.4	115.3	10.5%	493.8	518.7	(4.8%)	
Gross Margin	56.6	44.1		207.8	210.8		
% on Revenues	44.5%	38.2%	+6.2 pp	42.1%	40.6%	+1.4 pp	
Operating expenses	(50.0)	(47.8)		(196.9)	(197.2)		
% on Revenues	(39.3%)	(41.5%)	+2.2 pp	(39.9%)	(38.0%)	-1.9 pp	
Adjusted EBITDA	16.7	4.9		44.5	45.9		
% Adj. Ebitda margin	13.1%	4.3%	+8.8 pp	9.0%	8.9%	+0.2 pp	
Adjusted EBIT	6.6	(3.7)		10.9	13.6		
% Adj. Ebit margin	5.2%	(3.2%)	+8.4 pp	2.2%	2.6%	-0.4 pp	
EBIT	4.3	(5.2)		2.9	6.3		
% Ebit margin	3.4%	(4.5%)	+7.9 pp	0.6%	1.2%	-0.6 pp	
Net Result from operations	1.2	(2.1)		14.9	7.0		
% on Revenues	0.9%	(1.8%)	+2.7 pp	3.0%	1.3%	+1.7 pp	
Results from discontinued operations	-	0.9		(1.2)	2.5		

- A very positive Q4 both in top line and profitability boosting FY results
- Gross Margin consolidating improvement trends, with FY at 42.1% (+1.4 pp vs LY), and **Q4** at a peak (**44.5%**)
- FY Operating expenses at 196.9m, flat vs LY despite increasing spending in R&D
- Q4 Adj. EBITDA margin at double digits (13.1%), and FY Adj. EBITDA margin at 9.0% (+0.2 pp vs LY) despite decreasing turnover
- Positive contribution from sale Informatics in financial items
- FY Net Result from continuous operations at **€14.9m**

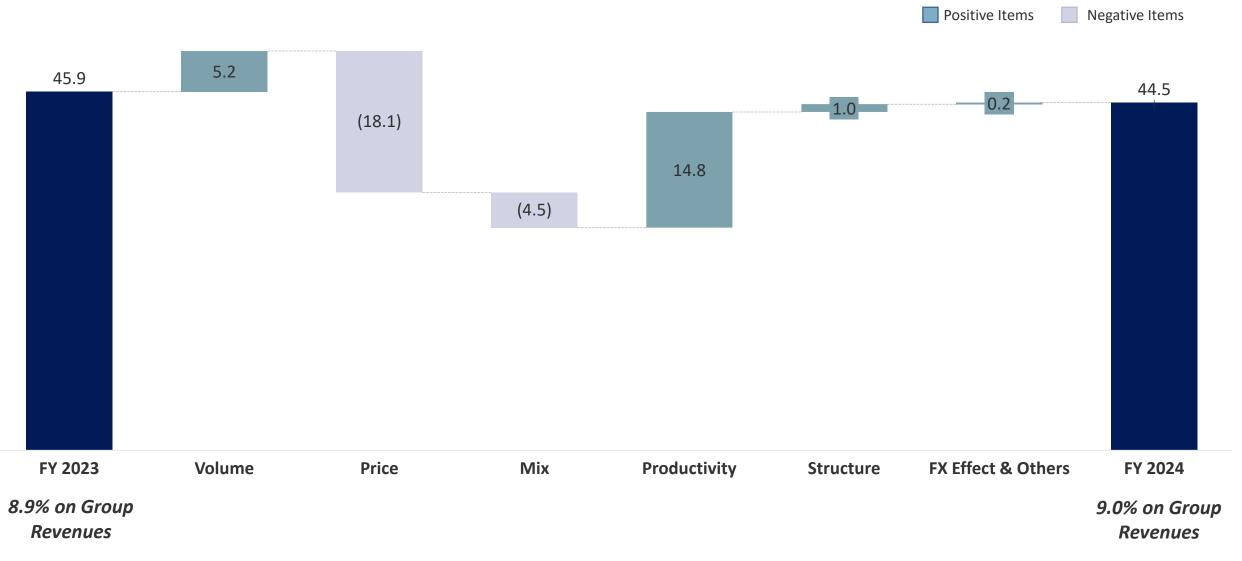


<sup>\*</sup> Restatement with (i) some commercial costs reclassified from S&D expenses to Revenues reduction and (ii) without INFX results – INFX Net Income reported as «Results from discontinued operations»

# EBITDA Adj.: actual vs last year

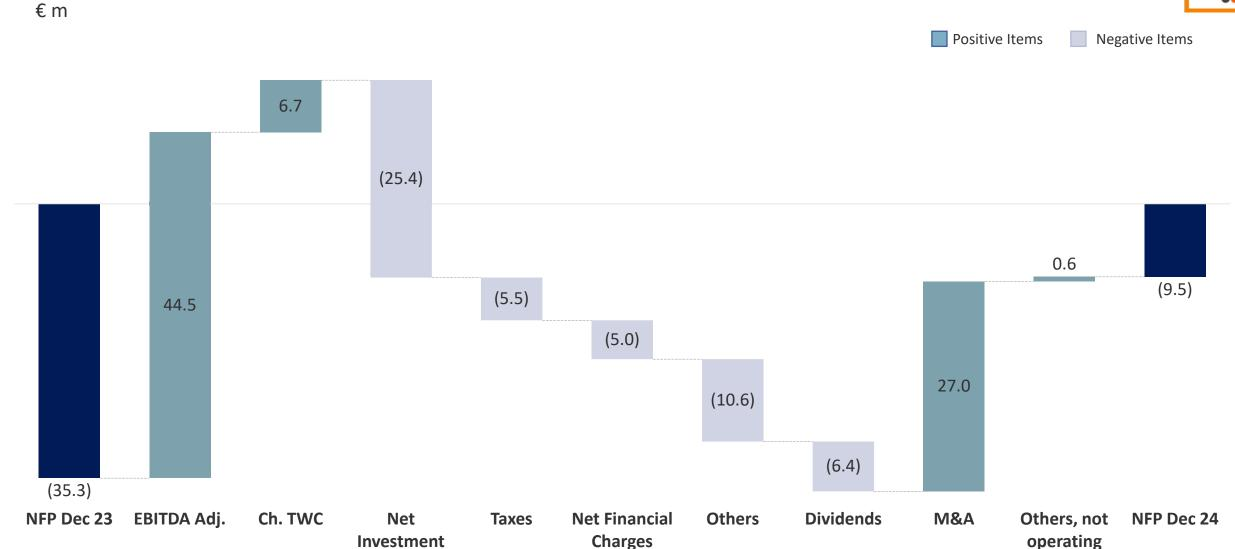
€m





# Net Debt & Cash Flow Analysis: Dec'23 – Dec'24







# **Contacts**



### **IR CONTACTS**

### **IR Manager**

Alessandro D'Aniello Tel. +39 051 3147109 ir@datalogic.com Via Candini, 2 40012 Lippo di Calderara di Reno Bologna – Italy

### **IR Advisor**

Vincenza Colucci
CDR Communication Srl
Tel. +39 335 6909547
vincenza.colucci@cdr-communication.it

### **IR Assistant**

Daniela Giglioli Tel. +39 051 3147109 Fax +39 051 3147205 daniela.giglioli@datalogic.com

### **NEXT EVENTS**

March 26, 2025

**Euronext STAR Conference 2025** 

May 06, 2025

Shareholders' Meeting

May 15, 2025

Q1 2025 Results

### **DATALOGIC ON LINE**

www.datalogic.com





# **THANK YOU**

This presentation contains statements that are neither reported financial results nor other historical information. These statements are forward-looking statements. These forward-looking statements rely on a number of assumptions and are subject to a number of risks and uncertainties, many of which are outside the control of Datalogic S.p.A., that could cause actual results to differ materially from those expressed in or implied by such statements, such as future market conditions, currency fluctuations, the behavior of other market participants and the actions of governmental and state regulators

© 2025 Datalogic S.p.A. and/or its affiliates - All rights reserved. • Without limiting the rights under copyright, no part of this documentation may be reproduced, stored in or introduced into a retrieval system, or transmitted in any form or by any means, or for any purpose, without the express written permission of Datalogic S.p.A. and/or its affiliates • Datalogic and the Datalogic logo are registered trademarks of Datalogic S.p.A. in many countries, including the U.S. and the E.U. • All other trademarks and brands are property of their respective owners.

### Datalogic S.p.A.

Via Candini, 2 - 40012 Lippo di Calderara di Reno - Bologna (Italy) Tel. +39 051 3147011 | Fax +39 051 3147205 corporate@datalogic.com www.datalogic.com

